FINAL ANNUAL ACCOUNTS

of the

Single Resolution Board

Financial Year 2020

Financial Statements

Report on Budgetary and Financial Management

Budget Implementation



CONTENTS

| CONTENTS | 2 |
|---|----|
| CERTIFICATION LETTER FROM THE ACCOUNTING OFFICER | |
| I. FINANCIAL STATEMENTS 2020 | 4 |
| 1. Statement of financial position 2020 | 4 |
| 1.1. Statement of financial position 2020 — ASSETS | 4 |
| 1.2. Statement of financial position 2020 — LIABILITIES | 5 |
| 2. Statement of financial performance 2020 | 6 |
| 3. Cash flow statement (indirect method) | 7 |
| 4. Statement of changes in net assets | |
| 5. THE SINGLE RESOLUTION BOARD | 9 |
| 5.1. Mission | |
| 5.2. Governance | |
| 5.3. SRB budget — legal background | 10 |
| 6. Significant accounting policies | 10 |
| 6.1. Legal basis and accounting rules | 10 |
| 6.2. Accounting principles | |
| 6.3. Basis for preparation | |
| 6.4. Statement of financial position | |
| 6.5. Statement of financial performance | |
| 6.6. Contingent assets and liabilities | |
| 7. Notes to the statement of financial position | 24 |
| 8. Other significant disclosures | |
| 9. Notes to the statement of financial performance | 45 |
| 10. Annex — The Single Resolution Fund | 49 |
| ANALYTICAL FINANCIAL STATEMENTS 2020 — THE SRF | |
| 10.1. Statement of financial position 2020 for the SRF | |
| 10.1.1. Statement of financial position 2020 — SRF ASSETS | 51 |
| 10.1.2. Statement of financial position 2020 — SRF LIABILITIES | 52 |
| 10.2. Statement of financial performance 2020 for the SRF | |
| 10.3. Investment portfolio of the SRF | |
| II. REPORT ON BUDGETARY AND FINANCIAL MANAGEMENT 2020 | |
| BUDGET IMPLEMENTATION | |
| a. Budget outturn result 2020 (adapted DG Budget format) | |
| b. Budget implementation 2020 — summary | 68 |
| c. Budget implementation 2020 — detailed — PART I | 70 |
| d. Budget implementation 2020 — detailed — PART II | 77 |
| e. Budget transfers 2020 | 78 |
| f. Reconciliation of the accrual-based result with the budgetary outturn result . | |
| SRB Establishment Plan | 80 |



2



CERTIFICATION LETTER FROM THE ACCOUNTING OFFICER

The annual accounts of the Single Resolution Board for 2020 have been prepared in accordance with Title IX of the Financial Regulation applicable to the general budget of the European Union, the accounting rules adopted by the Commission's Accounting Officer and the accounting principles and methods adopted by myself.

I acknowledge my responsibility for the preparation and presentation of the annual accounts of the Single Resolution Board in accordance with Article 68 of the Financial Regulation.

I have obtained from the authorising officer, who certified its reliability, all the information necessary for the production of the accounts that show the Single Resolution Board's assets and liabilities and the budget implementation.

I hereby certify that based on this information, and on such checks as I deemed necessary to sign off the accounts, I have a reasonable assurance that the accounts present fairly, in all material aspects, the financial position, the results of the operations and the cash flow of the Single Resolution Board.

Done in Brussels on 16 of June 2021

Malvine TOMUSCA Accounting Officer





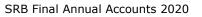


I. FINANCIAL STATEMENTS 2020

1. Statement of financial position 2020

1.1. Statement of financial position 2020 – ASSETS

| HEADING | Note | 31.12.2020 | 31.12.2019 | Variation |
|--|--------|-------------------|-------------------|------------------|
| NON-CURRENT ASSETS | | 11,231,385,307.80 | 10,087,874,557.10 | 1,143,510,750.70 |
| Intangible assets | 7.A.1. | 7,008,189.64 | 4,163,596.42 | 2,844,593.22 |
| Intangible assets | | 5,380,413.63 | 2,981,673.57 | 2,398,740.06 |
| Intangible assets under construction | | 1,627,776.01 | 1,181,922.85 | 445,853.16 |
| Property, plant and equipment | 7.A.2. | 2,399,131.80 | 2,401,022.26 | (1,890.46) |
| Building appliances | | 107,612.00 | 120,801.00 | (13,189.00) |
| Plant and equipment | | 1,171.00 | 2,545.57 | (1,374.57) |
| Computer hardware | | 1,321,536.80 | 1,424,679.11 | (103,142.31) |
| Furniture and vehicles | | 460,668.00 | 495,960.00 | (35,292.00) |
| Other fixtures and fittings | | 508,144.00 | 353,257.58 | 154,886.42 |
| Assets under finance lease | | - | 3,779.00 | (3,779.00) |
| Financial assets (non-current) | | 11,221,977,986.36 | 10,081,309,938.42 | 1,140,668,047.94 |
| Available-for-sale financial assets | 10.3 | 11,221,977,986.36 | 10,081,309,938.42 | 1,140,668,047.94 |
| Pre-financing (long term) | | - | - | - |
| Long-term receivables and recoverables | | - | - | - |
| CURRENT ASSETS | | 31,036,674,424.39 | 22,838,681,282.01 | 8,197,993,142.38 |
| Assets (current) | | 31,036,674,424.39 | 22,838,681,282.01 | 8,197,993,142.38 |
| Available-for-sale financial assets | 10.3 | 2,345,078,671.17 | 1,051,468,273.79 | 1,293,610,397.38 |
| Pre-financing (short term) | | - | 35,000.00 | (35,000.00) |
| Receivables and recoverables | 7.B | 21,720,867.72 | 15,534,534.64 | 6,186,333.08 |
| Current receivables | | 158,641.23 | 209,549.49 | (50,908.26) |
| Sundry receivables | | 33,845.09 | 113,555.05 | (79,709.96) |
| Deferred charges | | 565,803.00 | 912,960.37 | (347,157.37) |
| Accrued interest receivable (IPC top-up) | 7.B | 20,962,578.40 | 14,298,469.73 | 6,664,108.67 |
| Cash and cash equivalents | 7.C | 28,669,874,885.50 | 21,771,643,473.58 | 6,898,231,411.92 |
| TOTAL ASSETS | Α | 42,268,059,732.19 | 32,926,555,839.11 | 9,341,503,893.08 |





1.2. Statement of financial position 2020 – LIABILITIES

| HEADING | Note | 31.12.2020 | 31.12.2019 | Variation |
|---|------|-------------------|-------------------|------------------|
| NET ASSETS | 7.D | 37,632,689,691.28 | 29,191,715,238.95 | 8,440,974,452.33 |
| Accumulated reserves | | 29,042,778,346.02 | 22,052,522,355.46 | 6,990,255,990.56 |
| Economic outturn of the year (fund) | | 8,326,063,675.62 | 6,990,255,990.56 | 1,335,807,685.06 |
| Economic outturn of the year (admin) | | - | - | - |
| Fair value revaluation reserve ("OCI" -Other Comprehensive Income) | 7.D | 265,857,734.64 | 148,936,892.93 | 116,920,841.71 |
| Actuarial gains losses ("OCI" -Other Comprehensive Income) | 7.1 | (2,010,065.00) | - | (2,010,065.00) |
| NON-CURRENT LIABILITIES | | 4,620,854,078.24 | 3,720,861,853.96 | 899,992,224.28 |
| Provisions for risks and liabilities (long term) | | - | - | - |
| Employee benefits | 7.I | 14,148,937.00 | - | 14,148,937.00 |
| Financial liabilities (non-current) | 7.E | 4,606,705,141.24 | 3,720,861,853.96 | 885,843,287.28 |
| Long-term liabilities from SRB specific activities | | 4,509,398,953.49 | 3,608,649,866.31 | 900,749,087.18 |
| Pre-financing received from bank institutions | | 97,306,187.75 | 112,191,695.69 | (14,885,507.94) |
| Other long-term liabilities | | - | 20,291.96 | (20,291.96) |
| CURRENT LIABILITIES | | 14,515,962.67 | 13,978,746.20 | 537,216.47 |
| Provisions for risks and charges (short term) | 7.F | 651,600.00 | 686,400.00 | (34,800.00) |
| Financial liabilities (current) | | 13,864,362.67 | 13,292,346.20 | 572,016.47 |
| Payables | | 13,864,362.67 | 13,292,346.20 | 572,016.47 |
| Long-term liabilities falling due within the year | | 27,389.58 | 721,919.32 | (694,529.74) |
| Current payables | 7.G | 111,008.82 | 185,593.65 | (74,584.83) |
| Sundry payables | | 1,080,509.77 | 687,132.85 | 393,376.92 |
| Accrued charges | | 4,854,217.99 | 5,991,133.59 | (1,136,915.60) |
| Accrued interest payable | 7.H | 7,391,599.51 | 5,267,296.79 | 2,124,302.72 |
| Deferred income | | 399,637.00 | 439,270.00 | (39,633.00) |
| TOTAL LIABILITIES and RESERVES | L | 42,268,059,732.19 | 32,926,555,839.11 | 9,341,503,893.08 |





2. Statement of financial performance 2020

| HEADING | Note | 2020 | 2019 | Variation |
|--|------|------------------|------------------|------------------|
| OPERATING REVENUES | 9.A | 8,496,060,308.93 | 7,100,053,116.32 | 1,396,007,192.61 |
| Non-exchange revenues from fund contributions | | 8,413,791,184.74 | 7,030,648,096.64 | 1,383,143,088.10 |
| Other non-exchange revenues from administrative contributions | | 82,268,256.16 | 69,374,853.10 | 12,893,403.06 |
| Other exchange operating revenues | | 804.48 | 535.08 | 269.40 |
| Revenues from exchange administrative operations | | 63.55 | 29,631.50 | (29,567.95) |
| OPERATING EXPENSES | 9.B | (69,000,721.47) | (69,342,074.41) | 341,352.94 |
| Operating expenses | | (2,902,858.06) | (8,959,357.05) | 6,056,498.99 |
| Administrative expenses | | (66,097,863.41) | (60,382,717.36) | (5,715,146.05) |
| SURPLUS/(DEFICIT) FROM OPERATING ACTIVITIES | | 8,427,059,587.46 | 7,030,711,041.91 | 1,396,348,545.55 |
| Financial revenues | 9.A | 20,460,840.19 | 32,167,521.43 | (11,706,681.24) |
| Financial expenses | 9.B | (108,812,291.03) | (72,622,572.78) | (36,189,718.25) |
| Movement in post-employment benefits (pensions and transitional allowance) | 7.1 | (12,644,461.00) | - | (12,644,461.00) |
| - Previous periods (2016-2019) | | (11,558,809.00) | - | (11,558,809.00) |
| - Current year (2020) | | (1,085,652.00) | - | (1,085,652.00) |
| SURPLUS/(DEFICIT) FROM ORDINARY ACTIVITIES | | 8,326,063,675.62 | 6,990,255,990.56 | 1,335,807,685.06 |
| Extraordinary gains | | - | - | - |
| Extraordinary losses | | - | - | - |
| SURPLUS/(DEFICIT) FROM EXTRAORDINARY ITEMS | | - | - | - |
| ECONOMIC RESULT OF THE YEAR | | 8,326,063,675.62 | 6,990,255,990.56 | 1,335,807,685.06 |





3. Cash flow statement (indirect method)

| DESCRIPTION | 2020 | 2019 |
|---|--------------------|--------------------|
| Cash flow from ordinary activities | | |
| Surplus/(deficit) from ordinary activities | 8,326,063,675.62 | 6,990,255,990.56 |
| Operating activities | | |
| Adjustments | | |
| Amortisation (intangible fixed assets) (+) | 1,324,236.97 | 923,276.34 |
| Depreciation (tangible fixed assets) (+) | 878,948.02 | 1,719,032.85 |
| Interest income on available-for-sale (AFS) securities | (19,710,380.05) | (22,444,775.04) |
| Net realised gain/loss on sale of AFS securities | (749,937.12) | (9,718,142.82) |
| Increase/(decrease) in provisions for risks and liabilities | (34,800.00) | 686,400.00 |
| Increase/(decrease) in value reduction for doubtful debts | - | - |
| (Increase)/decrease in stock | - | - |
| (Increase)/decrease in long-term pre-financing | - | - |
| (Increase)/decrease in short-term pre-financing | 35,000.00 | (28,295.50) |
| (Increase)/decrease in long-term receivables | _ | - |
| (Increase)/decrease in short-term receivables | (6,186,333.08) | 462,237.18 |
| Increase/(decrease) in other long-term liabilities | (14,885,507.94) | 19,139,252.53 |
| Increase/(decrease) in accounts payable | 572,016.47 | (4,357,292.07) |
| Other non-cash movements | 12,607.37 | - |
| Net cash flow from operating activities | 8,287,319,526.26 | 6,976,637,684.03 |
| | -, - ,, | -,,, |
| Cash flow from investing activities | | |
| Increase in tangible and intangible fixed assets (–) | (5,058,605.83) | (4,665,622.05) |
| Proceeds from tangible and intangible fixed assets (+) | - | - |
| Net cash flow from investing activities | (5,058,605.83) | (4,665,622.05) |
| | (0,000,000,000) | (1,000,022100) |
| Cash flow from SRB specific activities | | |
| Purchase of securities | (3,743,317,859.15) | (4,934,822,481.92) |
| Coupon cashed during the period | 222,780,124.62 | 177,328,324.61 |
| Proceeds from sales during the period | 134,100,944.80 | 930,449,138.40 |
| Redemptions of bonds at maturity | 1,089,539,614.00 | 203,450,850.00 |
| Increase in long-term financial liabilities (irrevocable | | |
| payment commitments) | 900,728,795.22 | 788,016,147.41 |
| Net cash flow from investing activities | (1,396,168,380.51) | (2,835,578,021.50) |
| Increase/(decrease) in Employee benefits | 12,138,872.00 | |
| Net increase/(decrease) in cash and cash equivalents | 6,898,231,411.92 | 4,136,394,040.48 |
| Cash and cash equivalents at the beginning of the period | 21,771,643,473.58 | 4,136,394,040.48 |
| | 28,669,874,885.50 | 21,771,643,473.58 |
| Cash and cash equivalents at the end of the period | 20,009,074,003.50 | 21,771,043,473.58 |





4. Statement of changes in net assets

| DESCRIPTION | Other Comprehensive Income (OCI) | Accumulated surplus/deficit | Economic result of the year | Net assets (total) |
|---|---|--------------------------------|-----------------------------|-----------------------|
| Balance as at 1 January 2019 | 20,171,274.83 | 15,348,724,427.05 | 6,703,797,928.41 | 22,072,693,630.29 |
| Allocation of the economic result of the previous year | - | 6,703,797,928.41 | (6,703,797,928.41) | - |
| Economic result of the year (fund) | - | - | 6,990,255,990.56 | 6,990,255,990.56 |
| Economic result of the year (admin) | - | - | - | - |
| Net change in fair value of available-for-sale portfolio | 128,765,618.10 | - | - | 128,765,618.10 |
| Balance as at 31 December 2019 | 148,936,892.93 | 22,052,522,355.46 | 6,990,255,990.56 | 29,191,715,238.95 |
| Changes in accounting policies | - | - | - | - |
| Balance as at 1 January 2020 | 148,936,892.93 | 22,052,522,355.46 | 6,990,255,990.56 | 29,191,715,238.95 |
| Allocation of the economic result of the previous year | - | 6,990,255,990.56 | (6,990,255,990.56) | - |
| Economic result of the year (fund) | - | - | 8,326,063,675.62 | 8,326,063,675.62 |
| Economic result of the year (admin) | - | - | - | - |
| Net change in fair value of available-for-sale portfolio | 116,920,841.71 | - | - | 116,920,841.71 |
| Actuarial gains/(losses) | (2,010,065.00) | - | - | (2,010,065.00) |
| Balance as at 31 December 2020 | 263,847,669.64 | 29,042,778,346.02 | 8,326,063,675.62 | 37,632,689,691.28 |







5. THE SINGLE RESOLUTION BOARD

5.1. Mission

The Single Resolution Board (SRB or the Board) is the central resolution authority within the Banking Union. Together with the National Resolution Authorities (NRAs) of participating Member States (MS), it forms the Single Resolution Mechanism (SRM). The SRB works closely with the NRAs, the European Commission (EC), the European Central Bank (ECB), the European Banking Authority (EBA) and national competent authorities (NCAs).

Its mission is to ensure an orderly resolution of failing banks with minimum impact on the real economy, the financial system, and the public finances of the participating MS and beyond.

The Board was established by Regulation (EU) No 806/2014 on the Single Resolution Mechanism (SRM Regulation). The SRB was established as an independent EU Agency on January 2015 and became fully operational, with a complete set of resolution powers, on 1 January 2016.

5.2. Governance

As set out in Article 63 of the SRM Regulation, the governance framework for implementing the budget and presenting the accounts and for the discharge procedure is as follows:

1. The Chair shall act as authorising officer and shall implement the Board's budget.

2. By 1 March of the following financial year, the Board's Accounting Officer shall send the provisional accounts, accompanied by the report on budgetary and financial management during the financial year, to the Court of Auditors for observations. By 31 March of the following financial year, the Board's Accounting Officer shall submit the report on budgetary and financial management to the members of the Board, and to the European Parliament, the Council and the Commission.

3. By 31 March each year, the Chair shall transmit to the European Parliament, the Council and the Commission the Board's provisional accounts for the preceding financial year.

4. On receipt of the Court of Auditors' observations on the Board's provisional accounts, the Chair, acting on his or her own responsibility, shall draw up the Board's final accounts and shall send them to the Board in its plenary session, for approval.

5. The Chair shall, following the approval by the Board, by 1 July each year, send the final accounts for the preceding financial year to the European Parliament, the Council, the Commission, and the Court of Auditors.

6. Where observations are received from the Court of Auditors, the Chair shall send a reply by 30 September.





7. By 15 November each year, the final accounts for the preceding financial year shall be published in the *Official Journal of the European Union*.

8. The Board, in its plenary session, shall give discharge to the Chair in respect of the implementation of the budget.

9. The Chair shall submit at the request of either the European Parliament or the Council, any information referred to in the Board's accounts to the requesting Union institution, subject to the requirements of professional secrecy laid down in this Regulation.

5.3. SRB budget — legal background

The Board was established pursuant to the SRM Regulation and is entrusted with the application of the uniform provisions laid down by that Regulation and with the administration of the Single Resolution Fund (the SRF or the Fund). Article 58 of the SRM Regulation stipulates that the Board is to have an autonomous budget, which is not part of the Union budget.

• Part I of the budget — the administration of the Board

Part I concerns the administrative expenditures of the Board. It must include at least staff remuneration, administration, infrastructure, professional training and operational expenses. In accordance with Article 65 of the SRM Regulation, the Board determines and raises contributions to the administrative expenditures of the Board from each entity referred to in Article 2. These administrative contributions constitute the revenues of Part I of the budget and are collected in accordance with Commission Delegated Regulation (EU) No 2361/2017 of 14 September 2017 on the final system of contributions to the administrative expenditure of the SRB.

• Part II of the budget — the Fund

Article 67 of the SRM Regulation establishes the SRF and the purposes for which the Board may use the Fund.

The provisions on the establishment and functioning of the SRF are applicable as of 1 January 2016.

6. Significant accounting policies

6.1. Legal basis and accounting rules

The SRB financial statements have been drafted based on:

- the SRM Regulation;
- the SRB Financial Regulation (adopted on 17 January 2020);
- the accounting guidelines and accounting rules provided by the Commission's Accounting Officer, complemented by the closing instructions for 2020;
- International Public Sector Accounting Standards (IPSAS) and/or International Financial Reporting Standards (IFRS).



In accordance with Articles 89 to 91 of the SRB Financial Regulation, the SRB prepares its financial statements on the basis of accrual-based accounting rules that are derived from IPSAS or, by default, IFRS.

These accounting rules, adopted by the Commission's Accounting Officer, have to be applied in order to establish a uniform set of rules for accounting, valuation and presentation of the accounts with a view to harmonising the process for drawing up the financial statements. The accounts are euro-denominated and the accounting period is the calendar year.

The SRB's accounting system consists of general accounts and budget accounts.

- The general accounts allow the preparation of the financial statements, as they show all charges and income for the financial year and are designed to establish the financial position in the form of a balance sheet as at 31 December.
- The budget accounts give a detailed picture of the implementation of the budget. They are based on the modified cash accounting principle.

The SRB, as a self-financed EU agency, is excluded from the consolidated annual accounts of the European Union.

6.2. Accounting principles

The objective of financial statements is to provide information about the financial position, performance and cash flows of an entity that is useful to a wide range of users.

The overall considerations (or accounting principles) to be followed when preparing the financial statements are laid down in EU Accounting Rule 2 and are the same as those described in IPSAS 1, that is fair presentation, accrual basis, going concern basis, consistency of presentation, aggregation, offsetting and comparative information.

Preparation of the financial statements in accordance with the abovementioned rules and principles requires the SRB's management to make estimates that affect the reported amounts of certain items in the statement of financial position and statement of financial performance, as well as the disclosures of contingent assets and liabilities.

Fair presentation

Financial statements must present fairly the financial position, financial performance and cash flows of an entity. Fair presentation requires the faithful representation of the effects of transactions, other events and conditions in accordance with the definitions and recognition criteria for assets, liabilities, revenue and expenses set out in the EU accounting rules. The application of the EU accounting rules, with additional disclosures when necessary, is presumed to result in financial statements that achieve a fair presentation.





Current versus non-current

According to the presentation requirements set out in EU Accounting Rule 2, a distinction should be made between current and non-current financial assets and liabilities on the face of the statement of the financial position.

An entity should classify an asset as <u>current</u> when:

- it expects to realise the asset or intends to sell or consume it in its normal operating cycle;
- it holds the asset primarily for the purpose of trading;
- it expects to realise the asset within 12 months from the reporting date; or
- it is cash or a cash equivalent.

All other assets should be classified as <u>non-current</u>.

An entity should classify a liability as <u>current</u> when:

- it expects to settle it in its normal operating cycle;
- it holds the liability primarily for the purpose of trading;
- it is due to be settled within 12 months from the reporting date; or
- the entity does not have an unconditional right to defer settlement of the liability for at least 12 months after the reporting date.

All other liabilities should be classified as <u>non-current</u> liabilities.

Accrual basis

In order to meet their objectives, financial statements are prepared using accrual-based accounting. On this basis, the effects of transactions and other events are recognised when they occur (and not when cash or its equivalent is received or paid) and they are posted in the accounting records and reported in the financial statements of the period to which they relate.

Going concern basis

When preparing financial statements, the entity's ability to continue as a going concern should be assessed. The financial statements should be prepared on a going concern basis unless there is an intention to liquidate the entity or to cease its operations or if there is no realistic alternative but to do so. These financial statements have been prepared in accordance with the going concern principle, which means that the SRB is deemed to have been established for an indefinite duration.

Consistency of presentation

According to this principle, the presentation and classification of items in the financial statements should be retained from one period to the next.



Aggregation

Each material class of similar items should be presented separately in the financial statements. Items of a dissimilar nature or function should be presented separately unless they are immaterial.

Offsetting

Assets and liabilities, and revenue and expenses, should not be offset unless required or permitted by an EU accounting rule.

Comparative information

Except when an EU accounting rule permits or requires otherwise, comparative information should be disclosed in respect of the previous period for all amounts reported in the financial statements. When the presentation or classification of items in the financial statements is amended, comparative amounts should be reclassified unless the reclassification is impracticable.

According to Article 90 of the SRB Financial Regulation, the information reported in the financial statements should be relevant, reliable, understandable and comparable, including the information on the accounting policies applied (as also explained in EU Accounting Rule 2 and IPSAS 1).

6.3. Basis for preparation

a) <u>Currency and basis for conversion</u>

The financial statements are presented in euros, the euro being the European Union's functional and reporting currency.

b) <u>Transactions and balances</u>

Foreign currency transactions are translated into euros using the exchange rates prevailing at the dates of the transactions. Foreign exchange gains and losses resulting from the settlement of foreign currency transactions and from the translation at year-end exchange rates of monetary assets and liabilities denominated in foreign currencies are recognised in the statement of financial performance.

c) Use of estimates

In accordance with IPSAS and generally accepted accounting principles, the financial statements necessarily include amounts based on estimates and assumptions made by management and based on the most reliable information available. Significant estimates include but are not limited to provisions, financial risk, accounts receivable, accrued income and charges, contingent assets and liabilities, and the degree of impairment of intangible and tangible assets and of financial instruments. Actual results could differ from those estimates. Changes in estimates are reflected in the period in which they become known.



d) <u>Chart of accounts</u>

The chart of accounts used by the SRB follows the structure of the European Commission's chart of accounts.

6.4. Statement of financial position

Intangible assets

Acquired intangible assets (like computer software licences) are stated at historical cost, less accumulated amortisation and impairment losses. The assets are amortised on a straight-line basis over their estimated useful lives.

Internally developed intangible assets (or internally generated software) are capitalised when the relevant criteria under the EU accounting rules are met. The capitalisable costs include all directly attributable costs necessary to create, produce and prepare the asset to be capable of operating in the manner intended by management. Costs associated with research activities, non-capitalisable development costs and maintenance costs are recognised as expenses when incurred. Intangible assets (developed in-house or not) have a finite useful life and are amortised in 4 years.

| DEPRECIATION RATES | | | | | |
|-------------------------------|---------------------------------|--|--|--|--|
| Type of asset | Straight-line depreciation rate | | | | |
| Software | 25% | | | | |
| Internally generated software | 25% | | | | |

As required by EU Accounting Rule 6, internally generated software items are capitalised if their eligible development costs are above a locally established capitalisation threshold. The Board decided to capitalise only the eligible development costs related to IT projects with a total value above EUR 1 million.

Until a project is finished, the deliverables are formally accepted by the project owner, but the development costs are classified as 'Intangible assets under construction' gradually accumulating the eligible costs incurred. Only when the resulting intangible asset enters into production as intended, its useful life starts and the amortisation is charged.

Property, plant and equipment

All property, plant and equipment are stated at historical cost less accumulated depreciation and impairment losses. Historical cost includes expenditure that is directly attributable to the acquisition or construction of the asset.

Subsequent costs are included in the asset's carrying amount or recognised as a separate asset, as appropriate, only when it is probable that future economic benefits or service potential associated with the item will flow to the SRB and its cost can be measured reliably. Repairs and maintenance costs are charged to the statement of financial performance during the financial period in which they are incurred.



Land and works of art are not depreciated, as they are deemed to have an indefinite useful life.

Depreciation on other assets is calculated using the straight-line method to allocate the decrease in value over their estimated useful lives, as shown in the table below.

| DEPRECIATION RATES | | | | | |
|--------------------------------|---------------------------------|--|--|--|--|
| Type of asset | Straight-line depreciation rate | | | | |
| Buildings | 4% | | | | |
| Plant, machinery and equipment | 10% to 25% | | | | |
| Furniture | 10% to 25% | | | | |
| Fixtures and fittings | 10% to 25% | | | | |
| Vehicles | 25% | | | | |
| Computer hardware | 25% | | | | |
| Other tangible assets | 10% to 25% | | | | |

Tangible assets are shown as 'under construction' if they are not yet in operation after the moment of receipt at the SRB premises because they require further installation and/or configuration. Assets under construction are not depreciated, as these assets are not yet available for use.

The lease of fixed assets where the SRB holds substantially all the risks and rewards of ownership are classified as fixed assets under financial lease.

Financial assets and liabilities

Financial assets and financial liabilities are recognised when the SRB becomes a party to the contractual provisions of the instruments.

- I) Financial assets
- Classification and measurement

Financial assets are classified into the following specified categories: available-for-sale (AFS) assets, loans and receivables, held-to-maturity (HTM) investments and financial assets at fair value through surplus or deficit. The classification is determined at the time of initial recognition and it depends on the nature and purpose of the financial asset and on the intention and ability of management to hold the investment until its maturity.

Available-for-sale financial assets

AFS financial assets are non-derivatives that are either designated as AFS or are not classified as (a) loans and receivables; (b) HTM investments or (c) financial assets at fair value through surplus or deficit.

In accordance with the intentions expressed by the SRB's management in relation to the investment portfolio and the nature of the instruments held in it, the SRF investment portfolio have been classified as AFS until otherwise formally decided by management via its investment plan.



An AFS financial asset is recognised in the accounts when, and only when, the SRB becomes a party to the contractual provisions of the bond based on the settlement date of the transaction, as opposed to trade date accounting. The accounting policy choice in relation to settlement date accounting allows the SRB to recognise the investment on the date when the cash settlement of the transaction occurs.

Premiums paid over the maturity value and discounts received in comparison with the maturity value of securities are recognised in surplus or deficit over the expected life of the instrument through the use of the effective interest rate method.

• Subsequent measurement

Other changes in the carrying amount of AFS financial assets are recognised in net assets/equity and accumulated under the heading of fair value revaluation reserve (other comprehensive income). When the investment is disposed of or is considered impaired, the cumulative gain or loss previously accumulated in the investments revaluation reserve is reclassified to surplus or deficit.

• Reclassification of financial assets

If there is a change in intention or ability regarding the investment, the investment is reclassified to the HTM investments portfolio and carried at amortised cost; the fair value carrying amount of the investment on that date becomes its new amortised cost. Any previous gain or loss on that investment that has been recognised directly in net assets should be amortised to surplus or deficit over the remaining life of the HTM investment using the effective interest method. Any difference between the new amortised cost and the maturity amount should also be amortised over the remaining life of the investment using the effective interest method. If the investment is subsequently impaired, any gain or loss that has been recognised directly in net assets is reclassified from equity to surplus or deficit.

• Determination of fair value

After initial recognition, the SRB measures the investments at their fair values, which normally correspond to the bid price for the financial asset (based on the liquid and highly rated nature of the bonds). More details on fair value are given on page 53.

• Impairment of financial assets

The SRB assesses at each reporting date whether there is objective evidence that a financial asset or a group of financial assets is impaired. If any such evidence exists, the cumulative loss — measured as the difference between the acquisition cost and the current fair value, less any impairment loss on that financial asset previously recognised in the surplus or deficit — is removed from equity and recognised in the surplus or deficit.

In contrast, if in a subsequent year the fair value of a debt instrument classified as AFS increases and the increase can be objectively related to an event occurring after the



impairment loss was recognised, the impairment loss is reversed through the surplus or deficit.

Derecognition

The SRB shall derecognise an investment when, and only when:

the contractual rights to the cash flows from the financial asset expire or are waived; or
the financial asset is transferred and the transfer qualifies for derecognition.

When the investment is derecognised (sold), the following methods may be applied: first in, first out (FIFO), weighted average cost (WAC) and specific identification of investments.

Held-to-maturity investments

HTM investments are non-derivative financial assets with fixed or determinable payments and fixed maturity dates that the SRB has the positive intention and ability to hold to maturity. Subsequent to initial recognition, HTM investments are measured at amortised cost using the effective interest method less any impairment.

If required, reclassifications of certain AFS investments from the SRF investment portfolio into HTM investments are possible if they are formally approved by the management of the SRB in an Executive Session of the Board and will be implemented in the investment plan for the next calendar year.

Loans and receivables

Loans and receivables are non-derivative financial assets with fixed or determinable payments that are not quoted in an active market. Loans and receivables include receivables and cash and cash equivalents.

Cash and cash equivalents

Cash and cash equivalents are financial instruments and defined as current assets. They include cash in hand and deposits held at call with banks.

Receivables

Receivables are carried at original amount less write-down for impairment. A write-down for impairment of receivables is applied when there is objective evidence that the SRB will not be able to collect all amounts due in accordance with the original terms of the receivables. The amount of the write-down is the difference between the asset's carrying amount and the recoverable amount. The amount of the write-down is recognised in the statement of financial performance. A general write-down, based on past experience, is also made for outstanding recovery orders not already subject to a specific write-down.

Pre-financing amounts

Pre-financing is a payment intended to provide the beneficiary with a cash advance. It may be split into a number of payments over a period defined in the particular pre-



financing agreement. The float or advance is repaid or used for the purpose for which it was provided during the period defined in the agreement. If the beneficiary does not incur eligible expenditures, it has an obligation to return the pre-financing advance to the SRB. The amount of pre-financing is reduced (wholly or partially) by the acceptance of fixed assets, eligible costs and amounts returned.

Provisions

A provision is recognised when: (i) the SRB has a present legal or constructive obligation towards a third party as a result of past events; (ii) it is more likely than not that an outflow of resources will be required to settle the obligation and (iii) the amount can be reliably estimated. Provisions are not recognised for future operating losses. The amount of the provision is the best estimate of the expenditures expected to be required to settle the present obligation at the reporting date. Where the provision involves a large number of items, the obligation is estimated by weighting all possible outcomes by their associated probabilities (the expected value method).

II) Financial liabilities

Financial liabilities are classified as 'Other financial liabilities'.

<u>Payables</u>

Payables arising from the purchase of goods and services are recognised on receipt of the invoice for the original amount and corresponding expenses are posted in the accounts when the supplies or services are delivered and accepted by the SRB.

Accrued/deferred income and charges

According to the EU accounting rules, transactions and events are recognised in the financial statements in the period to which they relate. At the end of the accounting period, accrued expenses are recognised based on an estimated amount of the transfer obligation of the period. The estimation of accrued expenses is done in accordance with detailed guidelines issued by Finance and Accounting when assessing the open commitments for amounts to be carried over to the next financial period.

In accordance with EU Accounting Rule 10 complemented by IPSAS 19 ('Provisions, contingent liabilities and contingent assets'), accruals are made to recognise the amounts to be paid for goods or services that have been received or supplied but have not been paid for, invoiced or formally agreed with the supplier.

Irrevocable payment commitments

An irrevocable payment commitment (IPC) represents an alternative to a cash payment in the context of the *ex-ante* funding of the Single Resolution Fund (SRF).

An IPC can be defined as an obligation taken by a credit institution towards the SRB to pay its contribution in the future.



Legal basis

Pursuant to Article 70(3) of the SRM Regulation, the available financial means of the SRF may include IPCs, which are fully backed by collateral of low-risk assets unencumbered by any third-party rights, provided the collateral is at the free disposal of and earmarked for exclusive use by the SRB for the purposes specified in Article 76(1) of the SRM Regulation.

So far, the only type of collateral accepted by the SRB in relation to IPCs has been cash collateral. The amounts received are deposited in one dedicated bank account with a national central bank (NCB).

Article 7 of the Council Implementing Regulation 2015/81, provides that the 'recourse to IPCs shall in no manner affect the financial capacity and liquidity of the Fund'. In addition, when an IPC is called in by the SRB under the terms of the IPC agreement (partially or in full), the institution is obliged to transfer the called amount on the banking day following the call notice.

Article 8(3) states that during the initial period, under normal circumstances, the Board shall allow the use of irrevocable payment commitments upon request from an institution. The Board shall allocate the use of irrevocable payment commitments evenly among those institutions requesting it. The allocated irrevocable payment commitments shall not be less than 15 % of the total payment obligations of the institution. When calculating the annual contributions of each institution, the Board shall ensure that, in any given year, the sum of those irrevocable payment commitments does not exceed 30% of the total amount of annual contributions raised in accordance with Article 70 of the SRM Regulation.

On 14 December 2015, the Executive Session of the Board decided to limit the IPCs at 15% of their total payment obligation (SRB/ES/SRF/2015/6).

In all IPC agreements signed with institutions, it is provided that, in the month after year end, institutions are to replenish the interest that was accrued on the collateral over the course of the year, because of the current negative interest rate environment.

Accounting treatment

The IPCs consist of two essential components:

- the obligation (commitment) itself, which is unconditional, but at the same time depends on the probability of the IPC being paid out in the event of a specific set of circumstances arising;
- 2. the back-up for the commitment, which as explained above is the cash collateral received by the SRB for a specifically determined portion.

Therefore, the accounting treatment of IPCs has to take into account these two separate aspects as follows:

1. The commitment component of such a contractual arrangement as an IPC could not be recognised as a receivable (or revenue) because, while the IPC is **certain** and of a **fixed amount**, it does not meet the criterion of being **due**. Therefore,



being dependent on the occurrence of future events, this commitment has to be recognised and disclosed as a contingent asset in the SRB financial statements (in line with IPSAS 19, 'Provisions, contingent liabilities and contingent assets').

2. On the other hand, based on the specific nature of the collateral accepted by the SRB (cash collateral only), the cash received has to be recognised in the statement of financial position as an asset; however, a related liability should also be recognised in this respect.

Should an IPC be called and once payment is received (new cash inflow from the credit institution to the SRB), the SRB will return the corresponding collateral (cash outflow from the SRB decreasing the SRB's liability concerning the cash collateral held). If an institution fails to pay the full amount, the SRB is entitled to take possession of the cash collateral to discharge the commitment undertaken by the institution

Liabilities related to post-employment employee benefits

The SRB has to provide to its members of the Board a transitional allowance and retirement pension. The transitional allowance is paid from the first day of the month following that in which the public office holder ceases to hold office. The pension is due at the date of retirement which must be in line with the expected retirement age. The amount of these benefits depends on several factors, including the basic salary and the period of service. They are classified as "[Post-Employment] Employee Benefits".

These benefits qualify as defined benefit obligations (DBO) of the EU and are calculated at each reporting date by estimating the amount of future benefit that employees have earned in the current and prior periods, discounting that amount. No plan assets are attached to this obligation. The defined benefit obligation is calculated by actuaries using the projected unit credit method. The present value of the DBO is determined by discounting the estimated future cash outflows using interest rates of government bonds that are denominated in the currency in which the benefits will be paid (euro), and that have terms to maturity based on the estimation of period of service.

Current service cost is the increase in the present value of the DBO resulting from employee service in the current period. Net interest on the net defined benefit liability is the change during the period in the net defined benefit liability that arises from the passage of time. The SRB recognises the net interest expense and other expenses related to the defined benefit plans in the statement of financial performance within a separate line called 'Movements in post-employment benefits' in the surplus or deficit.

Re-measurements of the net defined benefit liability comprise actuarial gains and losses, which are recognised in the net assets/equity (other comprehensive income).





6.5. Statement of financial performance

<u>Revenues</u>

Non-exchange revenues

The *ex-ante* contributions collected via the NRAs from the credit institutions represent non-exchange revenues. Non-exchange revenues are defined as those revenues from transactions in which an entity receives value from other entities without directly giving approximately equal value in exchange.

The SRF is composed of contributions from credit institutions and certain investment firms from the 19 Member States participating in the banking union. The SRF ensures that the financial industry, as a whole, finances the stabilisation of the financial system. The SRF will be gradually built up during its first 8 years (2016-2023) and must reach the target level of at least 1% of the amount of covered deposits of all credit institutions within the banking union by 31 December 2023.

The administrative contributions collected by the SRB from the banks are also classified as non-exchange revenues. The Commission Delegated Regulation (EU) 2017/2361 of 14 September 2017 on the final system of contributions to the administrative expenditures of the SRB came into force at the beginning of 2019 and is currently under review for amendments. In line with the European Commission's accounting guidelines, the advance instalments have been recognised as revenues up to the level of the total expenditure for the year. The outstanding amount of funds received and not spent have been booked as long-term pre-financing received (from contributors).

Restatements of *ex-ante* contributions for previous periods

According to Article 17(3) of Commission Delegated Regulation (EU) 2015/63 of 21 October 2014, 'the information submitted by the institutions to the resolution authority is subject to restatements or revisions' and the SRB 'shall adjust the annual contribution in accordance with the updated information upon the calculation of the annual contribution of that institution for the following contribution period'. Each year at 1 June, the SRB makes an assessment of the resulting amount from restatements concerning previous periods that had to be included in the contributions cycle for the year N + 1. If the amount is material (in relation to the non-exchange revenues from *ex-ante* contributions of year N), then these revenues for year N are adjusted for the final annual accounts.

Exchange revenues

Revenues from the sale of goods and services is recognised when the significant risk and rewards of ownership of the goods are transferred to the purchaser. Revenues associated with a transaction involving the provision of services is recognised by reference to the stage of completion of the transaction at the reporting date.





Financial revenues

Interest income

Financial revenues from investment in securities consist in accrued income recognised at the effective interest rate (EIR) and from cashed coupons at coupon date.

Interest income is recognised in the surplus or deficit for all interest-bearing instruments on an accrual basis using the effective interest rate method.

• Net realised gains/losses from sales of investments

The net realised gains or losses from sales of AFS securities are accounted at the date when the proceeds from selling the securities are received (in accordance with the settlement date accounting convention). The net realised result from selling securities will be included in the financial results for the period.

Expenditure

Exchange expenses arising from the purchase of goods and services are recognised when the supplies are delivered and accepted by the SRB. They are valued at original invoice cost.

When a request for payment or cost claim is received and meets the recognition criteria, it is recognised as an expense for the eligible amount. At year end, incurred eligible expenses due to the beneficiaries but not yet accounted for are estimated and booked as accrued expenses.

<u>Leases</u>

Leases where the lessor retains a significant portion of the risks and rewards inherent to ownership are classified as operating leases. Payments made under operating leases are charged to the statement of financial performance for the portion accrued during the financial year. This is the case for rent paid.

Interest expense and other financial expenses

Like interest income, interest expense is recognised in the surplus or deficit for all negative interest-bearing instruments on an accrual basis.

6.6. Contingent assets and liabilities

Contingent assets

A contingent asset is a possible asset that arises from past events and the existence of which will be confirmed only by the occurrence or non-occurrence of one or more uncertain future events not wholly within the control of the SRB. A contingent asset is disclosed when an inflow of economic benefits or service potential is probable.



Contingent liabilities

A contingent liability is a possible obligation that arises from past events and of which the existence will be confirmed only by the occurrence or non-occurrence of one or more uncertain future events not wholly within the control of the SRB, or a present obligation that arises from past events but is not recognised because it is not probable that an outflow of resources embodying economic benefits or service potential will be required to settle the obligation or because the amount of the obligation cannot be measured with sufficient reliability.

According to EU Accounting Rule 10 "Provision, Contingent Liabilities and Contingent Assets" (and IPSAS 19) as implemented by the SRB, the level of probability will drive an important difference in the accounting treatment, as follows:

- "Probable" if the probability of unsuccessful outcome is above 50%, which entails recording of a provision for litigation (in full);
- "Possible" if the probability of unsuccessful outcome is between 10% and 50%, which entails disclosure as contingent liabilities and/or recording of a (partial) provision for litigation; and
- "Remote" if the probability of unsuccessful outcome is below 10%, which entails disclosure on a voluntary basis;

Also, according to the same EU Accounting Rule 10 §4.5.(2), in the extremely rare case where no reliable estimate can be made, a liability exists that cannot be recognised. That liability is disclosed as a contingent liability.





7. Notes to the statement of financial position

A) <u>Tangible and intangible fixed assets</u>

A.1. INTANGIBLE ASSETS - OVERVIEW OF MOVEMENTS

| Description | | Internally generated computer software | Other computer software | Intangibles under construction | Intangibles under financial lease | TOTAL |
|--|-----|---|----------------------------|--------------------------------|-----------------------------------|----------------|
| Gross carrying amounts 1.1.2020 | + | 4,394,028.53 | 335,229.55 | 1,181,922.85 | 762,437.39 | 6,673,618.32 |
| Additions | + | 2,529,012.94 | 19,410.20 | 1,627,776.01 | - | 4,176,199.15 |
| Disposals | - | - | - | - | - | - |
| Transfer between headings | +/_ | 1,181,922.85 | - | (1,181,922.85) | - | - |
| Other changes (2) | +/_ | 43,696.96 | (7,368.96) | | - | 36,328.00 |
| Gross carrying amounts 31.12.2020 | | 8,148,661.28 | 347,270.79 | 1,627,776.01 | 762,437.39 | 10,886,145.47 |
| | | | | | | |
| Accumulated amortisation and impairment 1.1.2020 | _ | (1,470,301.29) | (277,283.22) | - | (762,437.39) | (2,510,021.90) |
| Amortisation | - | (1,301,891.68) | (22,345.29) | - | - | (1,324,236.97) |
| Write-back of amortisation | + | - | - | - | - | - |
| Disposals | + | - | - | - | - | - |
| Impairment (2) | _ | - | - | - | - | - |
| Write-back of impairment | + | - | - | - | - | - |
| Transfer between headings | +/_ | - | - | - | - | - |
| Other changes (2) | +/_ | (43,696.96) | - | - | - | (43,696.96) |
| Accumulated amortisation and impairment 31.12.2020 | | (2,815,889.93) | (299,628.51) | - | (762,437.39) | (3,877,955.83) |
| Net carrying amounts 31.12.2020 | | 5,332,771.35 | 47,642.28 | 1,627,776.01 | - | 7,008,189.64 |



A.2. TANGIBLE ASSETS - OVERVIEW OF MOVEMENTS

| Description | | Building appliances | Plant and equipment | Computer hardware | Furniture and vehicles | Other fixtures and fittings | Tangible assets under finance lease | Total |
|---|-----|------------------------|---------------------|----------------------|---------------------------|-----------------------------------|---|----------------|
| Gross carrying amounts 1.1.2020 | + | 131,786.57 | 3,137.57 | 2,435,372.33 | 752,438.64 | 696,190.05 | 2,839,051.76 | 6,857,976.92 |
| Additions | + | - | 510.00 | 440,394.16 | 50,244.19 | 391,258.33 | - | 882,406.68 |
| Disposals | - | - | - | - | - | - | - | - |
| Transfer between headings | +/_ | - | -1,559.57 | - | - | 1,559.57 | - | - |
| Other changes | +/_ | - | - | -5,349.12 | - | - | - | -5,349.12 |
| Gross carrying amounts 31.12.2020 | | 131,786.57 | 2,088.00 | 2,870,417.37 | 802,682.83 | 1,089,007.95 | 2,839,051.76 | 7,735,034.48 |
| | | | | | | | | |
| Accumulated amortisation and impairment 1.1.2020 | - | (10,985.57) | (592.00) | (1,010,693.22) | (256,478.64) | (342,932.47) | (2,835,272.76) | (4,456,954.66) |
| Depreciation | - | (13,189.00) | (325.00) | (538,187.35) | (85,536.19) | (237,931.48) | (3,779.00) | (878,948.02) |
| Write-back of depreciation | + | - | - | - | - | - | - | - |
| Disposals | + | - | - | - | - | - | - | - |
| Impairment | - | - | - | - | - | - | - | - |
| Write-back of impairment | + | - | - | - | - | - | - | - |
| Transfer between headings | +/_ | - | - | - | - | - | - | - |
| Other changes | +/_ | - | - | - | - | - | - | - |
| Accumulated amortisation and impairment 31.12.2020 | | (24,174.57) | (917.00) | (1,548,880.57) | (342,014.83) | (580,863.95) | (2,839,051.76) | (5,335,902.68) |
| Net carrying amounts 31.12.2020 | | 107,612.00 | 1,171.00 | 1,321,536.80 | 460,668.00 | 508,144.00 | - | 2,399,131.80 |

In conformity with EU Accounting Rule 7, amortisation and depreciation charges have been recorded in SAP on a monthly basis via an automated calculation routine based on the date of receipt of the assets. The amortisation/depreciation of each item starts in the month of acquisition.



B) <u>Current receivables and recoverables</u>

| Description | 31.12.2020 | 31.12.2019 |
|--|---------------|---------------|
| Current receivables (non-exchange) | 158,641.23 | 209,549.49 |
| Receivables from Member States | 12,553.37 | 18,284.70 |
| Receivables from credit institutions within the deferred settlement of administrative contributions (final system) | 48,410.00 | 184,517.00 |
| Receivables from late payment interest | 96,372.69 | 535.29 |
| Receivables from administrative contributions (2020 cycle) | 1,305.17 | 6,212.50 |
| Sundry receivables (exchange) | 33,845.09 | 113,555.05 |
| Staff | 31,738.32 | 74,618.34 |
| Others | 2,106.77 | 38,936.71 |
| Deferred charges | 565,803.00 | 912,960.37 |
| Accrued interest receivable (IPC top-up) | 20,962,578.40 | 14,298,469.73 |
| TOTAL | 21,720,867.72 | 15,534,534.64 |

Receivables

The receivables from Member States are related to *ex-ante* and administrative contributions that were calculated and invoiced but remained due at year end.

In 2019, the SRB implemented the final system for collecting the administrative contributions that encompasses an enlarged scope of contributing financial institutions (Commission Delegated Regulation (EU) 2017/2361). Any differences arising from the recalculation under the final system (reflected in equal receivables and payables) can be settled in subsequent financial years (Article 10(7)). At year end, the amount receivable to be settled in the coming periods came to EUR 48,410.00 (2019: EUR 184,517.00).

IPC top-up

As explained above, according to the existing IPC agreements, the credit institutions have to replenish the amounts transferred as cash collateral for their IPC obligations in order to compensate for the monthly outflow of negative interest payable to the NCB where the IPC-related amounts are held. Therefore, at year end, there was an outstanding accrued interest receivable for the IPC top-up that will be recovered in the first part of 2021. Majority of the receivables above have the nature of receivables and recoverables from non-exchange transactions, unless specifically stated otherwise. The pending amounts receivable were assessed for recoverability and no reduction in value was considered necessary.

Deferred charges

The deferred charges mostly represent pre-paid expenses for software licences and other maintenance, insurance and service contracts that are associated with delivery of services for periods ending after 31 December 2020.



C) <u>Cash and cash equivalents</u>

Regarding the unrestricted cash held at banks, the Board has bank accounts with two commercial banks for the cash management of administrative budget and expenditure.

| Description | 31.12.2020 | 31.12.2019 |
|--|-------------------|-------------------|
| Unrestricted cash | 106,461,871.31 | 113,210,116.81 |
| Current bank accounts — commercial banks | 106,461,871.31 | 113,210,116.81 |
| Imprest accounts | - | - |
| Cash in hand ('caisses') | - | - |
| Transfers (cash in transit) | - | - |
| Short-term deposits and other cash equivalents < 3 months | - | - |
| Restricted cash (Fund usage) and cash collateral | 28,563,413,014.19 | 21,658,433,356.77 |
| Current bank accounts — national central banks (strategic cash) | 18,973,520,397.69 | 13,605,202,988.74 |
| IPC account with a national central bank | 4,490,443,498.35 | 3,595,875,883.44 |
| Cash under investment mandate (tactical cash) | 5,099,449,118.15 | 4,457,354,484.59 |
| TOTAL | 28,669,874,885.50 | 21,771,643,473.58 |

The cash collected from ex-ante contributions for the SRF is deposited in bank accounts with National Central Banks (NCBs) in Eurozone Member States. These funds may be used under strict rules when there is a resolution case requiring the use of the SRF and for the coverage of certain eligible expenditures of the Fund (e.g. negative bank interest and bank fees).

During 2020, the SRB opened one new NCB bank account and now the SRF funds are held in a total of 16 bank accounts opened with 10 NCBs.

The cash collateral backing up the IPC agreements is held in one dedicated bank account with one NCB from the euro area. The purpose of the cash collateral is to secure the full and punctual payment of IPCs when called in by the SRB. If an institution fails to pay the full amount when an IPC is called in, the SRB is entitled to seize and apply the cash collateral in discharge of the commitment undertaken under the IPC agreement.

For the purpose of investment activity, the SRB holds four dedicated bank accounts with the custodian bank. These current accounts are presented separately under 'Restricted cash' as they hold the tactical cash of the portfolio while being managed under the investment portfolio mandate.

D) <u>Net assets</u>

According to the accounting recognition of revenues from administrative contributions, at yearend there is no surplus or deficit from administrative activities (accordingly, net assets being zero).

With the entering into operations of the Single Resolution Fund (SRF or "the Fund") from 01 January 2016, and the yearly collection of ex-ante contributions, there is a financial



result that gives rise to net assets coming from the SRF activities. Namely, those reserves which, over time, are expected to accumulate from one financial period to the other represent resources entrusted to the SRB to be safeguarded and used where necessary to ensure the efficient application of resolution tools and the exercise of the resolution powers conferred to the SRB by the SRM Regulation.

Net assets include also the Fair Value revaluation reserve as well as actuarial gains/losses from post-employment benefits.

| Movements in Fair Value revaluation reserve | 2020 | 2019 |
|---|----------------|----------------|
| Opening balance | 148,936,892.93 | 20,171,274.83 |
| Revaluation | 116,106,052.91 | 138,337,728.30 |
| Sale | 814,788.80 | (9,572,110.20) |
| Impairment | - | - |
| TOTAL | 265,857,734.64 | 148,936,892.93 |

E) <u>Financial liabilities (non-current)</u>

Applying the provisions of EU Accounting Rule 11, the financial liabilities of the Board consist of its payables. They are classified as current liabilities except where the liabilities have maturities of more than 12 months after the balance sheet date. Payables (including accrued charges, deferred income and other liabilities) are classified in the category of financial instruments 'Other financial liabilities'. Further disclosures are presented below in subsection N, 'Financial instruments'.

Long-term payables from SRB specific activities (Irrevocable Payment Commitments)

This item represents the counterpart of the cash collateral received by the SRB as an alternative to *ex-ante* contributions under the established IPC framework.

| Description | 31.12.2020 | 31.12.2019 |
|---|------------------|------------------|
| Opening balance | 3,608,649,866.31 | 2,819,882,321.00 |
| Collected within the year | 931,170,564.39 | 809,373,576.71 |
| Voluntary termination of IPCs | (30,421,477.21) | (20,606,031.40) |
| Total long-term payables from SRB specific activities | 4,509,398,953.49 | 3,608,649,866.31 |

Other long-term liabilities

| Description | 31.12.2020 | 31.12.2019 |
|--|---------------|----------------|
| Pre-financing received from banks (administrative contributions) | 97,306,187.75 | 112,191,695.69 |
| Financial leasing (long-term portion, 1-5 years) * | - | 20,291.96 |
| Total | 97,306,187.75 | 112,211,987.65 |

Pre-financing received from banks

The amount outstanding for long-term pre-financing received from banks (for administrative contributions) is the cumulative total of the amount of funds collected within a year and not spent by the end of that year.



According to Article 18(1) of the SRB Financial Regulation, the Board has to use the funds representing positive budgetary results for previous financial periods to reduce the total amount of administrative contributions invoiced to the institutions in scope. As a result, in 2020 the Board took the decision to use the positive budgetary result for 2018 and collect the remaining amount.

| Description | 31.12.2020 | 31.12.2019 |
|---|-----------------|-----------------|
| Opening balance for the year | 112,191,695.69 | 93,052,443.16 |
| Funds collected within the year and not spent | 30,408,564.50 | 66,897,623.25 |
| Funds used within the administrative contributions cycle for the year (assessed on accrual basis) | (45,294,072.44) | (47,758,370.72) |
| TOTAL | 97,306,187.75 | 112,191,695.69 |

Short-term leasing liability < 1 year (Breakdown of financial leasing)

| Breakdown of financial leasing | 31.12.2020 | 31.12.2019 |
|--------------------------------|------------|------------|
| Plant and equipment | - | 3,914.75 |
| Furniture and vehicles | - | - |
| Computer hardware and software | - | 16,377.21 |
| Total | - | 20,291.96 |

F) Provisions for other risks and charges

| Description | 31.12.2020 | 31.12.2019 |
|---------------------------|--------------|------------|
| Opening Balance | 686,400.00 | - |
| Additional Provisions | 480,000.00 | 686,400.00 |
| Release of unused amounts | (514,800.00) | - |
| Amounts used | - | - |
| Other | - | - |
| Present value adjustments | - | - |
| TOTAL | 651,600.00 | 686,400.00 |

At yearend, the provision for legal charges was adjusted in line to the developments in the court proceedings and also, to the usage/non-usage of the provisioned amounts. Please refer also to page 34, section L, "Disclosures on appeals and legal cases" for more information on the topic of potential legal costs.

G) <u>Financial liabilities (current)</u>

Short-term leasing liability < 1 year (Breakdown of financial leasing)

| Description | 31.12.2020 | 31.12.2019 |
|--------------------------------|------------|------------|
| Plant and equipment | 202.88 | 50,262.00 |
| Furniture and vehicles | 586.74 | 44,276.65 |
| Computer hardware and software | 26,599.96 | 627,380.67 |
| TOTAL | 27,389.58 | 721,919.32 |



Current payables

| Description | 31.12.2020 | 31.12.2019 |
|--|--------------|------------|
| Amounts payable | 111,008.82 | 185,593.65 |
| Vendors | 62,598.82 | 1,076.65 |
| Member States | - | - |
| Payables to credit institutions within the deferred settlement of administrative contributions | 48,410.00 | 184,517.00 |
| Sundry payables | 1,080,509.77 | 687,132.85 |
| Staff | 1,082.67 | 16,661.67 |
| Other (1) | 1,079,427.10 | 670,471.18 |
| TOTAL | 1,191,518.59 | 872,726.50 |
| (4) Other curder pouchles | 24 42 2020 | 24 42 2040 |
| (1) Other sundry payables | 31.12.2020 | 31.12.2019 |
| Assets — goods received without invoice | 1,078,377.71 | 633,350.76 |
| Interagency payables related to staff mobility | 70.51 | 11,687.57 |
| Social security-related payables | 848.94 | 25,412.35 |
| Other sundry payables | 129.94 | 20.50 |
| TOTAL | 1,079,427.10 | 670,471.18 |

H) Other accrued charges and deferred income

Accrued charges

According to EU Accounting Rule 12, in addition to other accrued charges, a liability for untaken holidays (accumulating compensated absences) has been included in the statement of financial position under accrued charges.

Under COVID-19 restrictions and measures taken by countries to limit travelling and to impose the work from home, the provision for untaken annual leave has increased significantly.

At year end, it was also necessary to accrue for the negative interest payable for the month of December 2020, which, according to existing contractual terms and conditions, was debited by nine NCBs only in the first days of January 2021.

| Description | 31.12.2020 | 31.12.2019 |
|-------------------------------|---------------|---------------|
| Accrued charges | 4,854,217.99 | 5,991,133.59 |
| Untaken annual leave | 977,576.00 | 538,707.00 |
| Transitional allowance | - | 325,824.00 |
| Accrued charges | 3,876,641.99 | 5,126,602.59 |
| Accrued bank interest payable | 7,391,599.51 | 5,267,296.79 |
| TOTAL | 12,245,817.50 | 11,258,430.38 |

Deferred income

The SRB moved on 1 February 2016 into a building located at Treurenberg 22, Brussels. The convention for usufruct provided for a term of lease of 15 years and also for a rent-free period of 3 months at the beginning of the occupying period.



The amount representing the gratuity was initially recorded as deferred income and is recognised in the statement of financial performance over the full term of the lease. On top of the rent charges, the Board also has to finance the costs incurred by the landlord for the work performed to shape the physical space of the office building in line with the SRB's needs. These costs are paid according to a well-determined reimbursement schedule, which forms an integral part of the convention for usufruct.

| Description | 31.12.2020 | 31.12.2019 |
|--|-------------|-------------|
| Deferred income from the gratuity of 3 months' rent free (on moving into the new premises) | 439,270.00 | 478,903.00 |
| Corresponding portion recycled in the surplus or deficit | (39,633.00) | (39,633.00) |
| TOTAL | 399,637.00 | 439,270.00 |

The payments related to operating lease commitments still to be made for the period up to the end date of the lease contract (31 January 2031) amount to EUR 26,251,025.93 as shown in the schedule below:

| Description | Charges paid | Charges still to be paid as at 31 December 2020 | | TOTAL | |
|--|-----------------|---|---------------|---------------|---------------|
| Description | during the year | < 1 year | 1-5 years | > 5 years | to be paid |
| Operating lease Treurenberg, 22 building (*) | 2,579,774.51 | 2,603,407.53 | 10,413,630.12 | 13,233,988.28 | 26,251,025.93 |

* The amounts have been disclosed at the level of the last applicable indexation in line with the Eurostat index.

I) <u>Post-employment benefits</u>

Background

On 18 February 2020, the SRB received the final decision from DG BUDGET on the budgetary responsibility for the transitional allowance and the pensions of its permanent members of the Board. The conclusion of the Commission was that the SRB shall bear the budgetary responsibility for these benefits and therefore, it should pay directly from its budget, without having these expenses channelled via the Union budget.

As a result, this is the first year when the SRB is accounting for corresponding costs and liabilities from post-employment benefits for the entire period 2016-2020.

Retirement pension and transitional allowance

In accordance with the EU Council Regulation 2016/300 of 29 February 2016 determining the emoluments of EU high-level public office holders (for those public office holders who entered the SRB after 2015), the permanent members of the Board of the SRB are entitled to retirement pension and transitional allowance.

At 31 December 2020, 11 persons were in scope of the retirement pension plan, whereas 4 former members of the Board have received transitional allowance.

The defined benefit obligation (DBO) related to these benefits was assessed based on a number of assumptions summarized below and on the rules of the EU Council Regulation applicable at this date. This valuation was carried out in accordance with the methodology of IPSAS 39 (and therefore, in accordance with EU accounting rule 12).



Summary of actuarial Assumptions

| Valuation date | 31.12.2020 | 31.12.2019 |
|---|--|---|
| Discount rate | 0,35% | 0,80% |
| Inflation rate | 1,75% | 1,75% |
| Salary increase | 1,75% | 1,75% |
| Mortality tables | Prospective IA/BE tables, with -1 year correction | Prospective IA/BE tables, with -1 year correction |
| Turn over rate before retirement | 8,33%/year | 8,33%/year |
| Potiroment ago | 65 years in case of pension rules before 2015 | 65 years in case of pension rules before 2015 |
| Retirement age | 66 years in case of pension rules after 2015 | 66 years in case of pension rules after 2015 |
| Disability | N/A | N/A |
| Term of orphan annuity in case of death | 25 years | 25 years |

Movement in present value of employee benefits (DBO)

The present value of the DBO is the discounted expected future payments required to settle the obligation resulting from employee service in the current and prior periods.

An analysis of the movement in DBO (in both current and previous years) is shown below:

| Description | Retirement pension | Transitional allowance |
|---|--------------------|------------------------|
| Defined Benefit Obligation / Net Defined Benefit | _ | _ |
| Liability at 1 January 2020 | - | - |
| Components of Defined Benefit Cost | | |
| Defined Benefit Cost recognized in surplus or deficit | | |
| Service and net interest costs related to previous periods (2015-2019) ¹ | 10,206,336.00 | 1,352,473.00 |
| Current service cost | 908,527.00 | 84,654.00 |
| Net interest revenue | 81,651.00 | 10,820.00 |
| Total Defined Benefit Cost | 11,196,514.00 | 1,447,947.00 |
| | (1) | (2) |
| Total movement in post-employment benefits costs (Statement of Financial performance) (1+2) | 12,644,461.00 | |
| Re-measurements recognized in net assets/equity (OCI) | | |
| Actuarial (gains)/losses arising from: | | |
| Changes in demographic assumptions | - | - |
| Changes in financial assumptions | 1,146,285.00 | 5,778.00 |
| Experience adjustments | 685,372.00 | 172,630.00 |
| Total | 1,831,657.00 | 178,408.00 |
| | (3) | (4) |
| Total Actuarial (gains)/losses in Net Assets (Other Comprehensive Income) (3+4) | | 2,010,065.00 |
| Total Defined Benefit Cost | 13,028,171.00 | 1,626,355.00 |
| Cash Flows | | |
| Direct Benefit payments | - | (505,589.00) |
| Defined Benefit Obligation / Net Defined Benefit Liability at 31 December 2020 | 13,028,171.00 | 1,120,766.00 |
| | (5) | (6) |
| Total Net Defined Benefit Liability at 31 December 2020 (5+6) | | 14,148,937.00 |

¹ The adjustment for previous periods was done through the Economic Outturn Account of the current year.



The expected expenses with post-employment benefits for the following year amount to EUR 1,923,368.00.

Sensitivity

The SRB should also disclose the sensitivity of each significant actuarial assumption in order to present details on how the DBO would have been affected by changes that were reasonably possible at the reporting date.

| Sensitivity analysis on DBO | 31.12.2020 | 31.12.2019 |
|---|---------------|---------------|
| Discount rate plus 25 basis points (bp) | 13,491,850.00 | 11,051,751.00 |
| Discount rate minus 25 bp | 14,851,896.00 | 12,100,504.00 |
| Inflation plus 50 bp | 15,966,669.00 | 12,972,540.00 |
| Inflation minus 50 bp | 12,637,509.00 | 10,384,299.00 |
| Life expectancy plus 1 year | 13,611,630.00 | 11,157,900.00 |
| Life expectancy minus1 year | 14,698,720.00 | 11,966,639.00 |

8. Other significant disclosures

J) <u>Contingent assets</u>

| Description | 31.12.2020 | 31.12.2019 |
|-----------------------------------|------------------|------------------|
| IPCs — the contractual commitment | 4,509,398,953.49 | 3,608,649,866.31 |
| TOTAL | 4,509,398,953.49 | 3,608,649,866.31 |

Irrevocable payment commitments

The commitment entered into under the IPC contractual arrangements is disclosed as a contingent asset, highly dependent on the probability of a future event. This future event is the calling in of IPCs if specific circumstances were to arise. Details on the accounting treatment of IPCs are presented on pages 18 to 20.

K) Borrowing agreements signed

Recital 13 of the Intergovernmental Agreement acknowledges that situations may exist where the means available in the SRF are not sufficient to undertake a particular resolution action and where *ex-post* contributions should be raised in order to cover the necessary additional amounts are not immediately accessible.

On 8 December 2015, the Economic and Financial Affairs Council endorsed a harmonised loan facility agreement (LFA). The ministers emphasised that, as of 2016, each Member State participating in the SRM would enter into the harmonised LFA with the SRB in order to provide a national individual credit line to the SRB to back the national compartments of the SRF in the event of resolution cases. Member States sign individual LFAs, through which credit lines are provided by each participating Member State to the SRB to ensure the availability of an amount equal to each national compartment's estimated final size which equals the fixed individual amount under the LFA, subject to changes in accordance with clause 24 of the LFA – during the transitional period.



Two options were provided for participating Member States to choose from.

• Option 1 (national approval / staggered payment)

If a Member State chooses to introduce a national approval / staggered payments provision, the Member State commits to initiating internal procedures to obtain the required national approval of the competent bodies upon receipt of an utilisation request. For staggered payments, Member States have to make available a first disbursement of at least 50% of the fixed individual amount, where required to be followed by three additional disbursements of each 1/6 of the fixed individual amount (3*(1/6)=50). Exceptions to these procedures may be made in exceptional circumstances, i.e. in order to avert the immediate default of the entity under resolution.

• Option 2 (no national approval)

In this case, a Member State commits to making funds available to the SRB after receipt of a notification by the SRB without a further internal budgetary process.

Functioning of LFAs and valuation considerations

By the end of 2017, all 19 participating Member States signed an LFA and the total gross amount of the borrowing agreements reached the level of EUR 55 billion.

On 1 October, 2020, two non-euro MS have entered into the Bank Union. As a result, before yearend, one MS has already signed the LFA agreement for a loan facility amounting to EUR 113.50 million, whereas the other MS will sign the LFA agreement in the first part of 2021.

Nevertheless, the individual nominal amounts fixed in the LFAs do not constitute the actual available amount in case of activation but the maximum amount of each Member State's engagement.

The LFAs ensure the full availability of each national compartment's estimated size ('target level') throughout the transitional period. They are concluded between participating Member States and the SRB and provide national credit lines as a last resort to the respective compartments of the SRF when financial means and other sources are not available. In this capacity, the LFAs cover the gap between the estimated compartment size (the fixed individual amount) and the means available from contributions and borrowing.

In summary, the available amount under each LFA (in the absence of an approved resolution scheme outstanding at the reporting date) is calculated, with reference to any point in time, as the fixed individual amount provided by each LFA minus the current available funding capacity (including the available financial means constituted by *ex-ante* contributions in the Member State compartment and the mutualised financial means available in all compartments).



From an accounting point of view, LFA commitments are not in the scope of either IPSAS 29, or IPSAS 19 (they do not constitute a contingent asset); rather, they represent loan commitments.

L) Disclosure on appeals and legal cases

The SRB is exposed, directly or indirectly through NRAs, to appeals and court cases that are further described below.

At the date of issuing these final annual accounts², the SRB is of the view that it is not probable that an outflow of economic resources will be required to settle any of the pending cases. As a consequence, the exposures related to the pending cases are not recognised as provisions in the Statement of Financial Position.

As regards the disclosure of contingent liabilities, reference is made to the below paragraphs which provide for the assessment of the SRB at this point in time. The SRB is closely monitoring the evolution of all pending appeals and court cases against the SRB. The SRB also obtains information from the NRAs about the status of the national judicial and administrative proceedings against the national authorities.

Appeals and litigation regarding ex-ante contributions

At the end of 2020, 44 court cases related to ex-ante contributions were pending against the SRB before the General Court (39 cases) and the Court of Justice (five cases). 22 new court cases were lodged in 2020 before the General Court. In September 2020, three of the cases were decided by the General Court in favour of the plaintiffs³. The SRB appealed those three judgments before the Court of Justice. The Commission also brought one appeal.

In addition, on 20 January 2021, the General Court handed down a judgment in case T-758/18 – ABLV v. SRB, rejecting the applicant's case. On 30 March 2021, the applicant lodged an appeal against the General Court's judgment to the Court of Justice. The likelihood of outflow of economic resources in this case is remote.

Based on the recent developments, including the ongoing appeals lodged by the SRB before the European Court of Justice, for the majority of the cases brought against the SRB's exante contribution decisions currently pending before the General Court and Court of Justice of the European Union, the likelihood of outflow of economic resources may preliminary be classified as possible.

² The date of issuing these final annual accounts is the date of certification by the Accounting Officer.
³ On 23 September 2020, the General Court annulled the SRB's decision on the calculation of the 2017 ex ante contributions in relation to three institutions that challenged it in the below proceedings: T-411/17 – Landesbank Baden-Württemberg, T-414/17 – Hypo Vorarlberg Bank, and T-420/17 – Portigon/SRB.



The total amount in dispute for these cases of EUR 5,561.12 million (2019: EUR 185.84 million) is therefore disclosed as contingent liability.

Please see below the total amounts in dispute regarding legal cases on ex-ante contributions at EU level:

| Legal cases before the EU Courts | 31.12.2020 | 31.12.2019 |
|----------------------------------|------------------|------------------|
| Amounts in dispute | 5,579,710,262.70 | 2,446,830,744.00 |
| TOTAL | 5,579,710,262.70 | 2,446,830,744.00 |

As concerns appeals and court cases pending before the NRAs and national administrative courts, the SRB notes that the European Court of Justice has clarified that EU courts have exclusive competence for reviewing the legality of the SRB's calculation of ex-ante contributions and related matters (see Judgment of the Court - Grand Chamber - of 3 December 2019, Case C-414/18, Iccrea v Banca d'Italia, preliminary ruling, EU:C:2019:1036). It follows that national courts do not have competence to annul these decisions and, therefore, the risk of outflow of economic resources stemming from cases against ex-ante contributions at national level is remote. Hence, the SRB is not disclosing any contingent liability in relation to such cases.

Litigation regarding Banco Popular Español's resolution

Following the adoption of the resolution scheme in respect of Banco Popular Español S.A. (BPE) by the SRB on 7 June 2017, legal actions were brought before the General Court and the Court of Justice by former shareholders and creditors of the bank.

From the 109 court cases related to BPE's resolution pending against the SRB before the General Court and Court of Justice at 31 December 2020, 102 legal cases were suspended by the Court. It can be expected that the General Court and the Court of Justice will rule on some of these pending cases before the end of 2021.

At this stage of the proceedings and on the basis of the information available, the SRB considers that the likelihood of outflow of economic resources as a result of the pending court cases is remote.

Moreover, following the adoption on 17 March 2020 of the decision determining whether compensation needs to be granted to former shareholders and creditors of BPE (Valuation 3 decision), seven new legal actions were brought before the General Court against the SRB. 4

On 17 November 2020, one of these legal actions was dismissed by order of the General Court but this order has been appealed before the European Court of Justice. In light of the complexity and the novelty of the issues of this ongoing litigation, the SRB considers

⁴ In addition, in September 2020, the SRB lodged an action of annulment against a decision of the European Data Protection Supervisor concerning the right to be heard process in the context of the V3 decision.



that for these cases the likelihood of a negative outcome can be considered as remote (except for the mentioned appeal proceedings, for which this assessment has to be performed given that the appeal has not been served yet on the SRB).

At the end of 2020, several court proceedings related to the resolution of BPE were pending at national level. In case of successful outcome for the appellants before the national courts resulting in damages to be repaid by the local NRA, the SRB may have to return totally or partially the corresponding amounts (according to Article 87(4) Regulation (EU) No 806/2014). At this stage, it is difficult to reasonably predict the outcome of this litigation and to estimate its potential financial effects due to the complex, specific and unprecedented legal system created by the new resolution legal framework. In this context, the SRB is disclosing the nature of contingent liabilities associated with this litigation, but is not in a position to quantify the financial effect.

Litigation regarding the decisions taken with respect to ABLV Bank, AS and ABLV Luxembourg Bank S.A.

Following the decisions by the SRB concerning the assessment of the conditions for resolution with respect to ABLV Bank, AS and ABLV Luxembourg Bank S.A. on 23 February 2018, two legal actions were brought before the General Court.

On 14 May 2020, one of these legal actions was dismissed as inadmissible by order of the General Court. This order of the General Court has been appealed before the European Court of Justice and the written phase of these appeal proceedings is now closed.

At this stage of the proceedings and on the basis of the information available, the SRB considers that the likelihood of outflow of economic resources as result of the pending court cases is remote.

Litigation regarding the decision taken with respect to PNB Banka

Following the decision by the SRB concerning the assessment of the conditions for resolution with respect to PNB Banka on 15 August 2019, one legal action was brought before the General Court.

At this stage of the proceedings and on the basis of the information available, the SRB considers that the likelihood of outflow of economic resources as result of the pending court cases is remote.

Litigation regarding human resources matters

On 7 and 8 May 2020 respectively, two legal actions concerning human resources matters were brought against the SRB. At this stage of the proceedings, based on the facts of the case, the SRB, by way of a preliminary assessment, currently considers the risk of an unfavourable outcome for the SRB as remote.



M) Open commitments at year end

The budgetary RAL (reste à liquider) represents the total open commitments for which payments and/or decommitments have not yet been made, the outstanding amounts being carried over to the next financial year. The accounting RAL as presented below is the part of the budgetary commitments that has not been consumed (expended) during the year by an invoice or other form of claim or through year-end accrued charges (cut-off adjustments).

| Other significant disclosures | 31.12.2020 | 31.12.2019 |
|--|-------------------|-------------------|
| Total amount of commitment appropriations carried over from year N to year N+1 (C8 funds) | 2,542,537.81 | 3,989,047.48 |
| Portion not spent corresponding to commitments with differentiated appropriations (not carried over) | 8,608,517.90 | 16,123,468.63 |
| Amounts accrued in year N | (4,854,217.99) | (5,126,602.59) |
| TOTAL RAL at year end | 6,296,837.72 | 14,985,913.52 |
| Total amount carried over from year N to year N+1 (R0 and C4 funds) | 37,710,854,067.36 | 29,188,399,346.56 |

N) Financial leasing

| Leased assets | Present value | Short-term liability | Long-term liability |
|------------------------------|---------------|-------------------------|------------------------|
| Plant and equipment | 202.88 | 202.88 | - |
| Furniture and vehicles | 586.74 | 586.74 | - |
| Computer software & hardware | 26,599.96 | 26,599.96 | - |
| TOTAL | 27,389.58 | 27,389.58 | - |

The SRB has three leasing contracts — DI07030, DI 07370 and DI07210 — consisting of 29 specific orders totalling EUR 3,860,569.30 (investment value). All three contracts have a duration of 5 years and are related to assets used in the Treurenberg 22 building. At the end of 2020, two of the leasing contracts were concluded while for the third one, a last instalment remains due for 2021. All due leasing instalments were invoiced by the suppliers.

0) <u>Financial instruments</u>

Financial instruments consist of cash, investments in securities, current receivables and recoverables, and current long-term and short-term payables, including accruals and deferrals.



Valuation of financial instruments

All the financial assets and liabilities of the SRB are valued at fair value or amortised cost. An overview of their classification and measurement and the treatment of changes in carrying amount is presented below.

| Financial instrument | Category | Measurement | Change in carrying amount |
|--|-----------------------------|----------------|---|
| Cash and cash equivalents | Loans and receivables | Amortised cost | Economic outturn account |
| Investments in securities | Available for sale | Fair value | Fair value reserve in net assets (Other Comprehensive Income) |
| Receivables | Loans and receivables | Amortised cost | Economic outturn account |
| Deferred charges and accrued income | Loans and receivables | Amortised cost | Economic outturn account |
| Payables | Other financial liabilities | Amortised cost | Economic outturn account |
| Accrued charges and deferred income | Other financial liabilities | Amortised cost | Economic outturn account |
| Other liabilities | Other financial liabilities | Amortised cost | Economic outturn account |

The carrying amounts of the SRB's financial instruments are as follows:

| Carrying amounts | 31.12.2020 | 31.12.2019 | | |
|---|-----------------------|-------------------|--|--|
| Financial assets | | | | |
| AFS financial assets (*) (non-current) | 11,221,977,986.36 | 10,081,309,939.99 | | |
| AFS financial assets (current) | 2,345,078,671.17 | 1,051,468,273.79 | | |
| Pre-financing | - | 35,000.00 | | |
| Current receivables | 158,641.23 | 209,549.49 | | |
| Other receivables | 33,845.09 | 113,555.05 | | |
| Deferred charges and accrued interest receivable | 21,528,381.40 | 15,211,430.10 | | |
| Cash and deposits | 28,669,874,885.50 | 21,771,643,473.58 | | |
| TOTAL financial assets | 42,258,652,410.75 | 32,919,991,222.01 | | |
| Carrying amounts | 31.12.2020 | 31.12.2019 | | |
| Financial liabilities | Financial liabilities | | | |
| IPC Liability | 4,509,398,953.49 | 3,608,649,866.31 | | |
| Pre-financing received from bank institutions | 97,306,187.75 | 112,191,695.69 | | |
| Long-term lease liability | - | 20,291.96 | | |
| Long-term liabilities falling due within the year | 27,389.58 | 721,919.32 | | |
| Current payables | 111,008.82 | 185,614.15 | | |
| Other payables | 1,080,509.77 | 687,112.35 | | |
| Accrued charges and deferred income | 12,645,454.50 | 11,697,700.38 | | |
| TOTAL financial liabilities | 4,620,569,503.91 | 3,734,154,200.16 | | |
| TOTAL net financial instruments | 37,638,082,906.84 | 29,185,837,021.85 | | |

(*) The investment portfolio is presented below, in Section 10.3



Financial instruments — disclosures

Financial instruments give rise to liquidity, credit and market risks. The information on how those risks are managed is set out below.

Liquidity risk

The liquidity risk refers to inability to repay obligations when they fall due or inability to sell at a prevailing market price.

EU budgetary principles require that overall cash resources for a given year are always sufficient for the execution of all payments.

The following measures are in place at the SRB to manage liquidity risk:

- For the moment, the funds are placed as cash-at-bank in current and in savings accounts. Therefore the cash available on demand could easily be used to cover short and long-term liabilities and also those of unpredictable maturity. However, when using the funds, the Board must comply with strict rules even if it has an undisputable liquidity surplus.

- The funds for administrative purposes are kept and used completely separately from the fund contributions and IPC means (the bank accounts being completely separated and earmarked for administrative purposes, Fund resources and IPCs).

- To cover administrative expenditure, the invoices for administrative contributions are issued, once, early in the year, in order to meet all current and future obligations within the financial period.

- The treasury and payment operations are highly automated and rely on sound information systems. Specific procedures are applied to guarantee system security and to ensure segregation of duties in line with the SRB Financial Regulation, internal control standards and audit principles.

Credit risk

Credit risk is the risk of loss due to a debtor/borrower non-payment of a loan or other line of credit (either the principal or interest or both) or other failure to meet a contractual obligation. Default events could include a delay in repayments, restructuring of borrower repayments and bankruptcy.

The most important financial asset being the cash held at banks, the following measures are in place to manage the credit risk.

Administrative contributions

• Administrative resources are kept with two commercial banks



• Specific guidelines were applied in selecting these commercial banks

The credit ratings of the commercial banks where the SRB holds its bank accounts are reviewed regularly.

Fund contributions

The *ex-ante* contributions collected for the Fund, together with the cash collateral from IPCs, are held in NCB accounts in ten countries in the Eurozone.

According to the investment plan for the year, a portion of the collected funds has been invested in securities with an investment grade of at least S&P BBB– or equivalent.

Receivables

All the other receivables are constantly monitored for prompt recovery, and timely action is taken for write-off based on formal evidence when there are reasons to believe that the full recoverability of the debt is in doubt and the debtor may not be able to repay its debt to the SRB.

Market risks

The market risks can be split into interest rate risk and currency risk.

Interest rate risk

The interest rate for cash held in current bank accounts is governed by the terms and conditions of the contracts signed with the banks.

For the NCB accounts, according to the existing terms and conditions, the interest rate applied is the ECB deposit facility interest rate. If negative, the bank interest charge is taken by direct debit in the first days of the next month for the previous month.

Investments in securities also bear an interest rate risk, which is explained in Section 10.3.

The Board has put in place strict controls on the amounts charged by the banks, which are checked by recalculation; immediate action is taken to reclaim overcharged amounts.

Foreign currency risk

Currency risk is the risk that the SRB's operations or the value of its investments will be affected by changes in exchange rates. This risk arises from the change in price of one currency against another.

As all the SRB's financial assets and liabilities are euro-denominated, the SRB was not exposed to foreign currency risk in 2020.



P) <u>Changes in accounting policies</u>

Other than changing the approach regarding the presentation and disclosure of contingent liabilities (explained above on page 35), there are no other changes in accounting policies for the financial year 2020 that could give rise to additional disclosures or restatement adjustments.

Q) <u>Related party disclosure</u>

The related parties of SRB are the key management personnel who hold positions of responsibility within the Board. They are responsible for the strategic direction and operational management of the entity and are entrusted with significant authority to execute their mandate.

| Highest grade description | Grade | Number of persons on this grade |
|---|-------|---------------------------------|
| The Chair of the SRB | AD 16 | 1 |
| The Vice- Chair of the SRB | AD 16 | 1 |
| The other members of the Executive Session of the Board | AD 16 | 4 |

The transactions of the Board with the key management personnel during the financial year 2020 consisted only of remuneration, allowances and other entitlements as determined for grade AD 16 by the Staff Regulation of the Officials of the European Communities and by Council Regulation No 422/67/EEC of 25 July 1967 and Council Regulation (EU) 2016/300 of 29 February 2016. No loans or other amounts outside the provisions of the Staff Regulation were granted to management or staff.

R) <u>COVID-19</u>

2020 was dominated by the Covid-19 pandemic, which caused massive disruption globally in health terms as well as from economic point of view. Like many other organisations, the SRB was also impacted.

The SRB responded to the Covid-19 situation to address all key aspects of its general functioning, including:

- the operational risks, especially for safeguarding the health of the staff and the business continuity of services
- the financial risks associated with its investments, budget spending and collection of revenues.

The SRB was able to carry out its duties as normal, despite the restrictions.

With regard to the impact of the pandemic on the activities of the SRB, the following could be noted:

• no funds have to be returned due to increase of incapacity to spend or inability to implement the Annual Working Programme to the extent foreseen;



- regarding the decrease of budgetary consumption, more details could be found in part II of these annual accounts (Report on Budgetary and Financial Management for 2020)
- the external revenues (invoiced and collected) haven't decreased due to changes in the payment terms or in other components triggering income;
- no reduction of assets value was observed (e.g. decrease of fair value, increase of impairment);
- no significant transfers in budget or any reduction of headcount took place.

The pandemic and the subsequent lockdown measures continue to have a far-reaching impact on financial markets.

Therefore, through its portfolio of investments classified as AFS (available-for-sale) and consequently measured at fair value, the SRB's financial assets return is of course impacted by:

- the sharp decline in interest rates;
- the volatility of the financial markets; and
- the widening of credit spreads.

More specifically the Fair Value revaluation reserve (OCI) from Net Assets, has been directly impacted by the above market conditions. However, as a result of the efficient and prudent management of the investment portfolio, there was no need to recognise any impairments of assets' value at yearend. Given the investment strategy of the SRB to invest in high quality assets (fixed rate bonds with high credit rating), the low interest rate environment had a positive impact on the investment return of the SRB's portfolio in 2020 even though this sharp decrease in interest rates is likely to lower the expected return of the investments to be made in the future.

S) <u>Events after the reporting period</u>

At the issuance of these Financial Statements, the following should be mentioned:

• Regarding events that <u>concern a situation existing at 31 December 2020</u>

- Ex-ante contributions restatements

By this date, the total amount of restatements for previous financial periods reached -341.40 million EUR (versus 20.01 million EUR reported last year). This amount has been included in the 2021 contribution cycle. According to the accounting policy applied by SRB in recognizing non-exchange revenues, this amount has been assessed as not material for adjusting the recognised revenues from ex-ante contributions of 2020.



- Brexit

On 1 February 2020 the United Kingdom ceased to be a Member State of the European Union. Following the conclusion of the Agreement on the withdrawal of the United Kingdom of Great Britain and Northern Ireland from the European Union and the European Atomic Energy Community (the 'Withdrawal Agreement') between the two parties, the United Kingdom committed to pay all its obligations under the current MFF and previous financial perspectives stemming from its membership of the Union. The United Kingdom paid into the 2020 EU Budget during the year, and received payments, as if it were a Member State.

At the date of transmission of these accounts, and based on the Withdrawal Agreement concluded and already in operation, there is no financial impact from Brexit to be reported regarding the SRB funding and its operations.

Other than the above, at the issuance of these financial statements no other material issue came to the attention of the Accounting Officer that would require separate disclosure in this section. The final financial statements and the related notes were prepared using the most up-to-date information.



9. Notes to the statement of financial performance

A) <u>Revenues</u>

| Operating revenues | 2020 | 2019 |
|--|------------------|------------------|
| Revenues from non-exchange transactions | 8,496,059,440.90 | 7,100,022,949.74 |
| Revenues from ex-ante contributions to the SRF | 8,413,791,184.74 | 7,030,648,096.64 |
| Revenues from administrative contributions | 82,268,256.16 | 69,374,853.10 |
| Other operating revenues (exchange) | 804.48 | 535.08 |
| Exchange rate gains | 804.48 | 535.08 |
| Revenues from administrative operations (exchange) | 63.55 | 29,631.50 |
| Other miscellaneous administrative revenues (exchange) | 63.55 | 29,631.50 |
| TOTAL | 8,496,060,308.93 | 7,100,053,116.32 |

The major portion of the SRB's operating revenues consists of **non-exchange revenues**. In 2020, the SRB received *ex-ante* contributions to the SRF and administrative contributions.

Revenues from ex-ante contributions to the Fund

The total revenue for 2020 incorporates the effect of the following:

- a positive impact from restatements pertaining to previous periods and newly supervised entities amounting to EUR 121,107,619.98 (2019: EUR 38,798,804.27) as per Article 17(3) of Commission Delegated Regulation (EU) No 2015/63 of 21 October 2014;
- a positive impact from voluntary termination of IPCs that generated additional *ex-ante* contributions amounting to EUR 33,741,703.37 (2019: EUR 20,606,031.40) and recognised as revenues within the year when they are invoiced and collected;
- a negative impact from reimbursements amounting to EUR 6,600.00.

In 2020, two additional non-euro Member States have joined the Bank Union. As a result, they have contributed to the Single Resolution Fund. As they have paid ex-ante contributions covering the period 2016-2020, the restated amounts related to previous periods have increased.

Revenues from administrative contributions

The Commission Delegated Regulation (EU) No 2361/2017 of 14 September 2017 on the final system of contributions to the administrative expenditures of the SRB came into force at the beginning of 2018 and replaced the transitional system that had been in place since the Board started its operations.

Under the final system and its enlarged scope (all credit institutions established in the banking union need to contribute), it is stipulated that institutions that already paid by way



of instalments under the provisional system will have their contributions recalculated. Any difference between the instalments paid and the recalculated contributions can be settled by increasing or decreasing the contributions due from these entities in the following years.

Pursuant to the Decision of the Executive Session of the Board of 15 February 2020 determining the 2015-2020 contributions, the final amount to be invoiced was increased by EUR 1,471,662.71, which covered the one-off payments to be reimbursed to those entities that either fell out of scope or changed status (as explained below).

| Description | 2020 | 2019 |
|---|-----------------|-----------------|
| Administrative contributions — as per voted administrative budget | 117,800,000.00 | 118,886,000.00 |
| Less: positive result of previous years (budgetary cash based) | (50,417,898.57) | (30,371,897.59) |
| Add: additional amount collected on account of the deferred settlement cycle | 1,471,662.71 | 308,448.84 |
| Add: Other adjustments from calculation | (0.32) | 16.51 |
| Total amount invoiced to the institutions | 68,853,763.82 | 88,822,567.76 |
| Less: reimbursement towards institutions falling out of scope | (828,250.17) | (157,233.83) |
| Less: reimbursement towards institutions that changed status (less significant rather than significant entities) | (643,412.54) | (151,215.01) |
| Add: amount not yet reimbursed by 31 December 2020 | 647.11 | - |
| Total amount available for the year | 67,382,748.22 | 88,514,118.92 |
| Add: pre-financing received in previous periods (accrual based) | 45,294,072.44 | 47,758,357.43 |
| Less: amount not spent during the year after covering all administrative and operational expenditure (long-term liability) | (30,408,564.50) | (66,897,623.25) |
| TOTAL | 82,268,256.16 | 69,374,853.10 |

In accordance with the applicable accounting policy on recognition of revenue from administrative contributions, the amounts invoiced to the banks in scope are recognised as income only up to the level of the yearly total expenses.

Financial revenues

| Description | 2020 | 2019 |
|---|---------------|---------------|
| Interest income on late payment of administrative contributions | 523.02 | 4,173.88 |
| Interest income from cash and cash equivalents | - | 429.69 |
| Financial revenues from investments in AFS securities (*) | 20,460,317.17 | 32,162,917.86 |
| Interest income on AFS financial assets | 19,710,380.05 | 22,444,775.04 |
| Income received at modification of a financial asset | 1,743,610.99 | - |
| Net realised gains/(losses) on sales of AFS financial assets | (993,673.87) | 9,718,142.82 |
| TOTAL | 20,460,840.19 | 32,167,521.43 |



| (*) Reconciliation between budgetary and accounting amounts | 2020 | 2019 |
|--|------------------|------------------|
| Total income from investments inscribed in budget year N | 208,406,973.60 | 151,530,585.42 |
| Less: realised losses inscribed in budget as expenses of year N (title IV) | (1,309,717.64) | - |
| Total NET revenues recognised in year N budget | 207,097,255.96 | 151,530,585.42 |
| Less: amounts inscribed in budget year N but cashed in year N-1 (timing difference) | (2,917,817.86) | (632,764.94) |
| Add: amounts cashed in year N, but inscribed in budget year N+1 (accrued) | 5,226,134.96 | 2,506,720.29 |
| Add: accrual adjustment of interest income (EIR method) | (188,945,255.89) | (121,652,720.48) |
| Add: realised gain/(loss) not inscribed in budget year N (accrued) | - | 411,097.57 |
| TOTAL Income from investments | 20,460,317.17 | 32,162,917.86 |

B) <u>Expenditure</u>

Operating expenses

| Description | 2020 | 2019 |
|----------------------------|---------------|---------------|
| Administrative expenses | 66,097,863.41 | 60,382,717.36 |
| Staff expenses | 43,696,551.51 | 39,078,227.70 |
| Other expenses | 22,401,311.90 | 21,304,489.66 |
| Administrative expenses | 3,833,465.72 | 3,642,485.81 |
| IT expenses | 9,097,780.85 | 7,476,940.01 |
| Other services (non-IT) | 2,637,526.36 | 2,218,293.34 |
| Land and buildings | 4,629,353.98 | 5,324,461.31 |
| Fixed assets expenses | 2,203,184.99 | 2,642,309.19 |
| Operational expenses | 2,902,858.06 | 8,959,357.05 |
| Other operational expenses | 2,899,908.00 | 8,955,091.18 |
| Exchange rate losses | 2,950.06 | 4,265.87 |
| TOTAL | 69,000,721.47 | 69,342,074.41 |

In 2020, 66.11% (2019: 64.72%) of SRB administrative expenses was linked to staff, while 20.77% (2019: 21.19%) was related to other significant administrative expenses (rent and IT support).

In addition, in 2020 the total operational expenses represented only 4.21% of total costs, a further reduction from 2019 when operational costs were at 12.92% of the total costs.

Financial expenses

| Description | 2020 | 2019 |
|---|----------------|---------------|
| Interest expenses | 108,805,858.20 | 72,617,310.46 |
| Interest on financial liabilities at amortised cost | - | - |
| Interest charges on cash and cash equivalents | 108,778,965.73 | 72,564,336.20 |
| Late payment interest expense | 1,287.42 | - |
| Interest expense on finance lease | 25,605.05 | 52,974.26 |
| Other financial expenses (bank charges) | 6,432.83 | 5,262.32 |
| TOTAL | 108,812,291.03 | 72,622,572.78 |



The interest charges on cash and cash equivalents have increased in 2020 due to additional funds collected in national central bank accounts as a result of the annual ex-ante contributions cycle. In 2020, this expense includes also EUR 595,669.70 representing the negative bank interest charged by the commercial banks for the funds collected from administrative contributions (2019: EUR 13,788.61).



10. Annex — The Single Resolution Fund

The SRF was established by the SRM Regulation, being composed of contributions from credit institutions and certain investment firms in the 19 Member States participating in the banking union.

The SRF ensures that the financial industry, as a whole, finances the stabilisation of the financial system.

As previously explained, the SRF will be gradually built up during its first 8 years (2016-2023) and must reach the target level of at least 1% of the amount of covered deposits of all credit institutions in the banking union by 31 December 2023.

The purpose of the Fund — using the Single Resolution Fund in resolution

Within the resolution scheme, the SRF may be used for capital or liquidity support only to the extent necessary to ensure the effective application of the resolution tools. In accordance with Article 76 of the SRM Regulation, the Fund may be used for the following purposes:

- 1. to guarantee the assets or the liabilities of the institution under resolution, its subsidiaries, a bridge institution or an asset management vehicle;
- 2. to make loans to the institution under resolution, its subsidiaries, a bridge institution or an asset management vehicle;
- 3. to purchase assets of the institution under resolution;
- 4. to make contributions to a bridge institution and an asset management vehicle;
- 5. to make a contribution to the institution under resolution in lieu of the write-down or conversion of liabilities of certain creditors under specific conditions;
- 6. to pay compensation to shareholders or creditors who incurred greater losses than under normal insolvency proceedings.

The SRF must not be used to absorb the losses of an institution directly or to recapitalise an institution.

In exceptional circumstances, where an eligible liability or class of liabilities is excluded or partially excluded from the write-down or conversion powers, a contribution from the SRF may be made to the institution under resolution under two key conditions, namely:

 Bail-in of at least 8%: losses totalling not less than 8% of the total liabilities including own funds of the institution under resolution have already been absorbed by shareholders after accounting for losses incurred, the holders of relevant capital instruments and other eligible liabilities through write-down, conversion or otherwise.



• Contribution from the SRF of a maximum of 5%: the SRF contribution does not exceed 5% of the total liabilities including own funds of the institution under resolution.

During the 2020 financial year, there was no use of the Fund.

Ex-ante contributions to the Fund

Contributions are raised annually from institutions in scope in each of the 19 Member States of the banking union. The NRAs are responsible for the collection of contributions and their transfer to the SRF.

Cycle 2018: EUR 6.73 billion from 3,512 institutions

Cycle 2019: EUR 7.01 billion from 3,315 institutions

Cycle 2020: EUR 9.31 billion from 3,066 institutions

Irrevocable payment commitments

According to Council Implementing Regulation (EU) 2015/81, credit institutions are allowed to use IPCs to pay a part of their contribution as an alternative to cash payments of *exante* contributions. The amount that can be transferred under the IPC agreements is defined based on strict criteria, which take into account the limits stated by the applicable regulation.

All IPC agreements contain a provision that states that in a negative interest rate environment institutions will be asked to replenish the interest that has accrued on the collateral over the course of the year.

More details on the accounting treatment applied by the SRB in relation to the IPCs and a brief account of the IPC mechanism can be found on pages 18 to 20.

Fund analytical accounts as at 31 December 2020

To give a detailed view of the Fund transactions as reflected in the SRB accounts, a separate statement of financial position and statement of financial performance including only the SRF transactions were prepared and are presented below.



ANALYTICAL FINANCIAL STATEMENTS 2020 - THE SRF

10.1. Statement of financial position 2020 for the SRF

10.1.1. Statement of financial position 2020 - SRF ASSETS

| HEADING | 31.12.2020 | 31.12.2019 | Variation |
|--|-------------------|-------------------|------------------|
| NON-CURRENT ASSETS | 11,221,977,986.36 | 10,081,309,938.42 | 1,140,668,047.94 |
| Intangible assets | - | - | - |
| Property, plant and equipment | - | - | - |
| Financial assets (non-current) | 11,221,977,986.36 | 10,081,309,938.42 | 1,140,668,047.94 |
| Available-for-sale financial assets (non-current) | 11,221,977,986.36 | 10,081,309,938.42 | 1,140,668,047.94 |
| Pre-financing (long term) | - | - | - |
| Long-term receivables and recoverables | _ | - | - |
| CURRENT ASSETS | 30,929,474,264.12 | 22,724,309,172.82 | 8,205,165,091.30 |
| Financial assets (current) | 30,929,474,264.12 | 22,724,309,172.82 | 8,205,165,091.30 |
| Available-for-sale financial assets (current) | 2,345,078,671.17 | 1,051,468,273.79 | 1,293,610,397.38 |
| Pre-financing (short term) | - | - | - |
| Receivables and recoverables | 20,982,578.76 | 14,312,717.60 | 6,669,861.16 |
| Current receivables (<i>ex-ante</i> and IPC invoices) | 12,593.18 | 4,073.35 | 8,519.83 |
| Sundry receivables | 7,407.18 | 10,174.52 | -2,767.34 |
| Deferred charges | - | - | - |
| Accrued interest receivable (IPC top-up) | 20,962,578.40 | 14,298,469.73 | 6,664,108.67 |
| Cash and cash equivalents | 28,563,413,014.19 | 21,658,528,181.43 | 6,904,884,832.76 |
| TOTAL ASSETS | 42,151,452,250.48 | 32,805,619,111.24 | 9,345,833,139.24 |



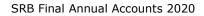
10.1.2. Statement of financial position 2020 – SRF LIABILITIES

| HEADING | 31.12.2020 | 31.12.2019 | Variation |
|---|-------------------|-------------------|------------------|
| NET ASSETS | 37,634,699,756.28 | 29,191,715,238.95 | 8,442,984,517.33 |
| Accumulated reserves | 37,368,842,021.64 | 29,042,778,346.02 | 8,326,063,675.62 |
| Results of previous periods | 29,042,778,346.02 | 22,052,522,355.46 | 6,990,255,990.56 |
| Economic outturn of the year (fund) | 8,326,063,675.62 | 6,990,255,990.56 | 1,335,807,685.06 |
| Fair value revaluation reserve ('OCI' Other Comprehensive Income) | 265,857,734.64 | 148,936,892.93 | 116,920,841.71 |
| Actuarial gains/losses ('OCI' Other Comprehensive Income) | - | - | - |
| NON-CURRENT LIABILITIES | 4,509,398,953.49 | 3,608,649,866.31 | 900,749,087.18 |
| Provisions for risks and liabilities (long term) | - | - | - |
| Employee benefits | - | - | - |
| Financial liabilities (non-current) | 4,509,398,953.49 | 3,608,649,866.31 | 900,749,087.18 |
| Long-term liabilities from IPC | 4,509,398,953.49 | 3,608,649,866.31 | 900,749,087.18 |
| Other long-term liabilities | - | - | - |
| CURRENT LIABILITIES | 7,353,540.71 | 5,254,005.98 | 2,099,534.73 |
| Provisions for risks and charges (short term) | - | - | - |
| Financial liabilities (current) | 7,353,540.71 | 5,254,005.98 | 2,099,534.73 |
| Long-term liabilities falling due within the year | - | - | - |
| Current payables | - | - | - |
| Sundry payables | - | - | - |
| Accrued charges | - | - | - |
| Accrued interest payable | 7,353,540.71 | 5,254,005.98 | 2,099,534.73 |
| TOTAL LIABILITIES AND RESERVES | 42,151,452,250.48 | 32,805,619,111.24 | 9,345,833,139.24 |



10.2. Statement of financial performance 2020 for the SRF

| HEADING | 2020 | 2019 | Variation |
|--|------------------|------------------|------------------|
| OPERATING REVENUES | 8,413,791,184.74 | 7,030,648,096.64 | 1,383,143,088.10 |
| Non-exchange revenues from fund contributions | 8,413,791,184.74 | 7,030,648,096.64 | 1,383,143,088.10 |
| Other non-exchange revenues from administrative contributions | - | - | - |
| Other exchange operating revenues | - | - | - |
| OPERATING EXPENSES | - | - | - |
| Operating expenses | - | - | - |
| Administrative expenses | - | - | - |
| Surplus/(Deficit) from Operating Activities | 8,413,791,184.74 | 7,030,648,096.64 | 1,383,143,088.10 |
| Financial revenues | 20,460,317.17 | 32,162,917.86 | (11,702,600.69) |
| Financial expenses (negative bank interest and bank fees) | (108,187,826.29) | (72,555,023.94) | (35,632,802.35) |
| Movement in post-employment benefits (pensions and transitional allowance) | - | - | - |
| Surplus/(Deficit) from Ordinary Activities | 8,326,063,675.62 | 6,990,255,990.56 | 1,335,807,685.06 |
| Extraordinary gains | - | - | - |
| Extraordinary losses | - | - | - |
| Surplus/(Deficit) from Extraordinary Items | - | - | - |
| Economic Result of the year | 8,326,063,675.62 | 6,990,255,990.56 | 1,335,807,685.06 |





10.3. Investment portfolio of the SRF

The implementation of the SRB's investment policy commenced in 2018 with a total of EUR 9 billion invested in two mandates. In 2019 a further mandate was added and an additional EUR 6.4 billion invested across the three mandates, bringing the total amount invested to EUR 15.4 billion at the end of 2019. At the end of 2020 the total amount invested was EUR 18.7 billion after additional transfers throughout the year. These mandates were based on the Strategic Asset Allocation set out in the SRB's 2020 Investment Plan, which operationalises the SRB's investment strategy, as referred to in Article 75 of the SRM Regulation and in Delegated Regulation (EU) 2016/451. The mandates include securities investments as well as a cash position.

The currency of the investments is the euro.

The SRM Regulation allows the SRB to make investments of the financial means collected and held in current accounts taking into account both the financial capacity of the Fund and the expected disbursements.

The investment objectives are to satisfy liquidity needs and protect the capital of the SRF in order to support the efficient application of resolution tools. Satisfying liquidity needs means that the SRF must be able to provide the required amount of liquidity at any time at short notice. To this end, the amounts held in the SRF can be invested in liquid assets of high creditworthiness.

Although the SRB has in principle the intention to hold securities until maturity, the ability to do so is constrained by the purpose of the SRF, i.e. the need to have amounts available at short notice to support resolution needs.

In addition to cash, the following asset classes were invested in as part of the 2020 Investment Plan:

- government bonds from Member States in the Eurozone (with ratings not lower than BBB-);
- government T-Bills from selected Member States;
- supranational bonds (multilateral development banks and international organisations);
- government-related bonds (agency bonds, regional and local authority bonds, government development bank bonds and sovereign bonds from European Union Member States);
- corporate bonds issued by non-financial institutions with a minimum rating of BBBfrom an investment grade Eurozone country and with a minimum rating of A- from selected countries outside the Eurozone.

All securities bought need to have a yield above the ECB deposit facility rate, at time of purchase.



Presentation of the investment portfolio of the SRF

Based on the presentation requirements applied by the SRB (EU Accounting Rule 2), a distinction has been made between the current and non-current portions of the portfolio with the purpose of giving information on when the cash flows from the securities will be realised.

| Fair value hierarchy | CURRENT OR NON-CURRENT | 31.12.2020 | 31.12.2019 |
|---|---------------------------|-------------------|-------------------|
| AFS securities with remaining maturity > 1 year | NON-CURRENT | 11,221,977,986.36 | 10,081,309,940.00 |
| AFS securities with remaining maturity < 1 year | CURRENT | 2,345,078,671.17 | 1,033,266,014.82 |
| AFS securities expected to be sold within the following year ⁵ | CURRENT | - | 18,202,258.97 |
| TOTAL | | 13,567,056,657.53 | 11,132,778,213.79 |

Determination of fair value

After initial recognition, the SRB measures the investments at their fair values, which normally correspond to the bid price for the financial asset (based on the liquid and highly rated nature of the bonds in which the Delegated Regulation (EU) 2016/451 allows the SRB to invest).

Fair value hierarchy

For financial instruments traded in active markets, the determination of fair values for financial assets and financial liabilities is based on quoted market prices or dealer price quotations.

A financial instrument is considered to be trading in an active market if quoted prices are readily and regularly available from an exchange, dealer, broker, industry group, pricing service or regulatory agency, and those prices represent actual and regularly occurring market transactions on an arm's length basis.

Where the fair values of financial instruments cannot be derived from active markets, they are determined using valuation techniques that include the use of mathematical models. The chosen valuation techniques incorporate factors that market participants would take into account in pricing a transaction and are based whenever possible on observable market data. If such data are not available, a degree of judgement is required in establishing fair values.

| Fair value hierarchy | Active market quoted market price | No active market valuation techniques | TOTAL |
|----------------------|-----------------------------------|--|-------------------|
| AFS securities | 13,567,056,657.53 | - | 13,567,056,657.53 |
| TOTAL | 13,567,056,657.53 | - | 13,567,056,657.53 |

⁵ As a result of general rebalancing arising from the new Strategic Asset Allocation, some securities could be sold in the course of the next 12 months.



Impairment of bonds

At year end, no impairment on the existing investment portfolio had been recognised by the SRB.

Risk management and governance of the investment process

According to Article 67 of the SRM Regulation, the owner of the Fund is the Board. The Board in its Plenary Session has adopted a governance framework as part of the investment strategy, detailing the division of tasks and responsibilities between the Board in its Plenary Session and in its Executive Session. One of the elements of the governance framework is that the Board in its Executive Session approves an internal governance structure for investments. The Board in its Executive Session has adopted a risk management process following the three lines of defence model.

1. First line of defence for risk management — SRF Unit

The SRF Unit is responsible for the development and implementation of the SRB's investment policy. As the portfolio management activities, in particular securities selection and transactions execution, are outsourced to a portfolio management service provider, the main role of the unit is to advise the Board in its Executive Session on the investment policy, on the implementation of this policy and on the selection and monitoring of outsourcing partners. The SRF Unit reports to the Vice-Chair.

2. Second line of defence for risk management — Investment Risk Manager

The responsibility of the second line risk manager is to ensure that all risks are adequately identified, measured, assessed and managed by the SRF Unit, as well as ensuring compliance with risk processes. The second line risk manager operates outside the SRF Unit, providing independent judgement. The Investment Risk Manager reports to the Vice-Chair.

3. Third line of defence for risk management — internal audit

The third line of defence is the internal audit function. The role of internal audit is to provide independent assurance on the quality and effectiveness of the investment processes, including risk management. The internal auditor reports to the SRB Board in its Executive Session and upon request to its Plenary Session.

The Fund Committee in its Investment Composition (FCIC) advises on decisions to be taken by the Board in its Plenary Session pertaining to investments. The FCIC is composed of experts from the 19 NRAs, the European Commission, the European Banking Authority and the ECB.

The Investment Committee advises the Board in its Executive Session on all investmentrelated topics and is composed of one board member and the Vice-Chair as members, and representatives of the SRF Unit, the Investment Risk Manager and the Head of Unit of the Contributions and Financing Unit as regular attendees.



Risks overview

Financial risks are the risks linked to the investment of *ex-ante* contributions in the financial markets. They can be further divided into:

- market risk
- credit risk
- liquidity risk

In relation to the current investments held by the SRB, the above types of financial risks are accepted to a certain extent. Other types, such as counterparty or currency risk, are not currently accepted.

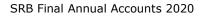
Financial risks' quantitative or qualitative limits are defined by SRB on an annual basis and are annexed to the SRB investment plan. In addition, they are also included in the SRB risk management framework, which is communicated in the form of guidelines to the investment portfolio managers.

Market risk

Market risk is the risk of loss arising from changes in the value of financial assets due to fluctuations in interest rates, foreign exchange rates and other factors affecting the price of securities. In the case of the investment portfolio held by the SRB, the main market risk is the interest rate risk (as long as the currency risk is not relevant, as is the case at present).

The interest rate risk can be expressed based on the modified duration of the securities, which gives the change in the value of a security in response to a change in interest rates.

| Remaining maturity | Fair value amount in portfolio (including tactical cash) | Contribution to modified duration | % |
|--------------------|--|-----------------------------------|------|
| 0-3 years | 11,874,817,904.29 | 0.74 | 64% |
| 3-5 years | 4,226,459,680.01 | 1.20 | 23% |
| 5-7 years | 2,565,228,191.42 | 1.06 | 14% |
| 7-10 years | - | - | 0% |
| TOTAL | 18,666,505,775.72 | 3.00 | 100% |





STRESS TESTING RESULTS

As part of risk management of the investment portfolio, the SRB carries out stress tests with the purpose of getting a view of the potential financial impacts on the SRB investments portfolio against future financial situations.

The stress tests are performed on a regular basis. The latest stress tests were applied to the portfolio as of 31 December 2020 invested in government bonds, supra-nationals, government related bonds and corporates.

The key features of stress test scenarios 1, 2 and 3 are summarized in the following table:

| | Description of the impact on the | Assumptions - impact on market interest rates | | | | | t |
|------------|--|---|--------------------|-------------------|--------------------------------|---------------------------------|---|
| Scenario | valuation of the investment portfolio | 2 years | 5 years | 10 years | Impact in Million EUR | % of securit ies value | |
| Scenario 1 | Normalisation of the ECB monetary policy by increasing interest rates | + 160bp | +140bp | +100bp | -547 | -4.03% | |
| Scenario 2 | Spike in sovereign risk The market differentiates between countries according to their creditworthiness and classification as core, semi-core or non- core Eurozone issuers. | +150 to + 700bp (depending on whether the issuer is core, semi-core or non- core) | +200 to + 600bp | +200 to +600bp | -1,264 | -9.31% | |
| Scenario 3 | Resolution of a systemic European bank involving the use of the SRF | The liquidation cost is measured for each holding in the portfolio and the total impact on the portfolio is the sum of cash values of successive daily sales compared to the initial value of the portfolio. | | | -587 | -4.34% | |

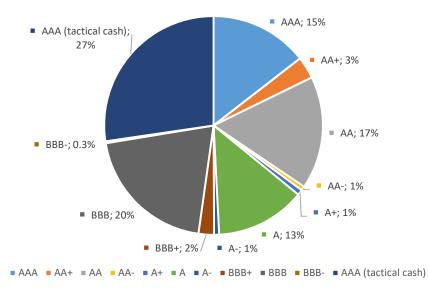


Credit risk

Credit risk is the risk of loss arising from the inability of a counterparty, issuer or other obligor to fulfil its contractual obligations for full value when due. The tables and figures below give a breakdown of the portfolio by second-best rating (based on the rating scales used by S&P/Fitch/Moodys/DBRS), by counterparty type and by geographical coverage.

| Exposure | by | credit | rating |
|----------|----|--------|--------|
|----------|----|--------|--------|

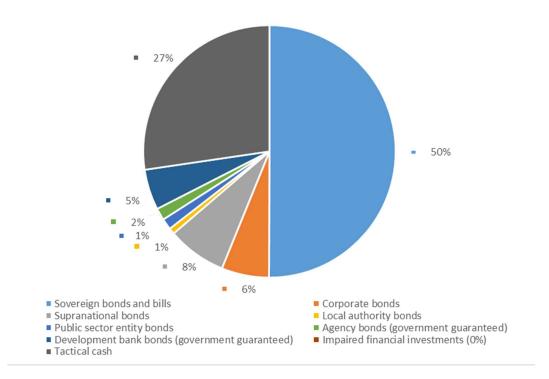
| Description | 2020 | 2019 |
|---------------------|-------------------|-------------------|
| AAA | 2,707,359,245.73 | 2,049,836,302.82 |
| AA+ | 606,692,538.77 | 728,279,366.53 |
| AA | 3,123,227,549.16 | 2,859,941,898.36 |
| AA- | 111,922,730.87 | 97,132,850.43 |
| A+ | 151,791,511.55 | 211,340,973.70 |
| A | 2,479,214,686.54 | 1,726,126,907.68 |
| A- | 141,628,974.41 | 249,932,308.24 |
| BBB+ | 424,259,841.38 | 496,517,212.88 |
| BBB | 3,767,598,846.23 | 2,636,994,330.25 |
| BBB- | 53,360,732.89 | 76,676,062.90 |
| TOTAL portfolio | 13,567,056,657.53 | 11,132,778,213.79 |
| AAA (tactical cash) | 5,099,449,118.19 | 4,457,354,484.67 |
| TOTAL | 18,666,505,775.72 | 15,590,132,698.46 |





Exposure by counterparty type

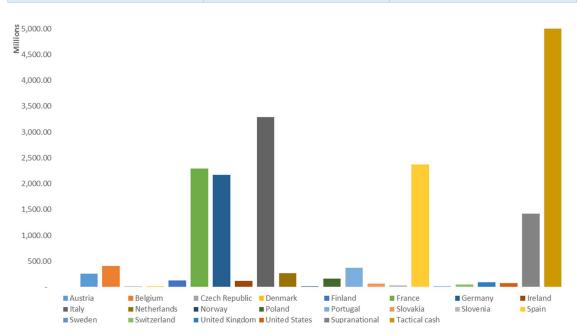
| Description | 2020 | 2019 |
|--|-------------------|-------------------|
| Sovereign bonds and bills | 9,345,131,883.93 | 7,021,997,368.49 |
| Corporate bonds | 1,136,342,207.37 | 1,473,493,562.91 |
| Supranational bonds | 1,416,012,419.07 | 1,107,790,379.97 |
| Local authority bonds | 144,346,987.82 | 101,575,980.90 |
| Public sector entity bonds | 265,688,761.62 | 450,301,899.29 |
| Agency bonds (government guaranteed) | 288,434,365.45 | 197,216,505.30 |
| Development bank bonds (government guaranteed) | 971,100,032.27 | 780,402,516.92 |
| Impaired financial investments | - | - |
| TOTAL portfolio | 13,567,056,657.53 | 11,132,778,213.79 |
| Tactical cash | 5,099,449,118.19 | 4,457,354,484.67 |
| TOTAL | 18,666,505,775.72 | 15,590,132,698.46 |





Exposure by geographical region

| Country | 2020 | 2019 |
|-----------------|-------------------|-------------------|
| Austria | 256,490,968.20 | 244,858,545.80 |
| Belgium | 401,769,890.11 | 384,386,383.29 |
| Czech Republic | 10,823,523.29 | 11,209,884.24 |
| Denmark | 11,014,030.35 | 11,240,679.89 |
| Finland | 122,745,454.78 | 109,818,021.49 |
| France | 2,295,525,183.53 | 2,189,258,143.53 |
| Germany | 2,167,491,375.07 | 1,940,603,237.86 |
| Ireland | 118,092,695.54 | 120,455,321.73 |
| Italy | 3,288,156,094.28 | 2,183,367,451.19 |
| Netherlands | 265,626,214.09 | 287,876,943.92 |
| Norway | 6,506,606.94 | 6,655,623.43 |
| Poland | 158,645,801.56 | 133,414,275.21 |
| Portugal | 369,805,282.30 | 276,968,681.53 |
| Slovakia | 66,645,432.53 | 67,096,879.65 |
| Slovenia | 25,975,639.18 | 27,118,611.56 |
| Spain | 2,371,348,787.05 | 1,727,018,465.99 |
| Sweden | 5,394,005.48 | 13,825,904.83 |
| Switzerland | 43,501,780.45 | 48,038,088.03 |
| United Kingdom | 93,922,536.71 | 169,725,198.22 |
| United States | 71,562,937.02 | 72,051,492.43 |
| Supranational | 1,416,012,419.07 | 1,107,790,379.97 |
| TOTAL portfolio | 13,567,056,657.53 | 11,132,778,213.79 |
| Tactical cash | 5,099,449,118.19 | 4,457,354,484.67 |
| TOTAL | 18,666,505,775.72 | 15,590,132,698.46 |





Liquidity risk

Liquidity risk is the risk of loss arising from a position that cannot be liquidated in due time without a significant impact on its market price.

The tables below analyse the SRB's financial investments by contractual maturity at issuance and by remaining maturity taking into account the period remaining between the reporting date and the contractual maturity date.

| Contractual maturity | < 1 year | 1-5 years | >5-10 years | >=10 years | TOTAL |
|--------------------------------------|------------------------------|------------------|------------------|-----------------------------|-------------------|
| AFS securities | 300,841,000.00 | 2,499,192,241.48 | 9,454,246,384.46 | 1,312,777,031.59 | 13,567,056,657.53 |
| Tactical cash | 5,099,449,118.19 | - | - | - | 5,099,449,118.19 |
| TOTAL | 5,400,290,118.19 | 2,499,192,241.48 | 9,454,246,384.46 | 1,312,777,031.59 | 18,666,505,775.72 |
| | | | | | |
| | | | | | |
| Remaining maturity | 0-3 months | 3 months-1year | >1year-5 years | >5years | TOTAL |
| Remaining maturity AFS securities | 0-3 months 855,309,698.53 | | | >5years 2,565,228,191.42 | |
| , | | 1,489,768,972.64 | | | |

Market liquidity risk is minimised by investing in high credit quality liquid assets and by using appropriate measurements to ensure the timely detection of deteriorations in the liquidity of the portfolio.



II. REPORT ON BUDGETARY AND FINANCIAL MANAGEMENT 2020

Introduction

As stated in Article 89 of the SRB Financial Regulation, the accounts are to be accompanied by a report on budgetary and financial management for the financial year. The report is drawn up under the responsibility of the Chair, and the relevant part will be included also in the annual activity report.

Budget

In accordance with Article 58 of the SRM Regulation, the budget of the SRB comprises two parts: Part I for the administration of the Board and Part II for the Fund.

The SRB has an autonomous budget, which is not part of the general budget of the Union. Part I of its budget is financed through contributions paid by the banking industry, while Part II is financed through a variety of sources described in Article 60 of the SRM Regulation.

The initial adopted budget for 2020 amounts to EUR 117,800,000.00 for Part I (EUR 118,886,000.00 in 2019). The Plenary Session of the Board adopted, on 2 October 2020, one amending budget for 2020.

The amending budget was adopted to introduce into the 2020 budget, the positive result of the previous year, for the amount of EUR 59,359,169.28. In accordance with Article 16 of the SRB Financial Regulation, a positive budget result is to be entered in the SRB budget for the following year as revenue. In practice, this means that the budget always has to be amended when the budget of the previous year has not been spent in full.

Revenue

Part I — Administration

The SRB budget is expenditure driven and the total revenue is the same amount as the estimated expenditure. In accordance to Article 65 of the Regulation (EU) No 806/2014 on the Single Resolution Mechanism, in order to cover its administrative expenditures, the SRB shall raise contributions from all institutions that fall within the scope of the SRM Regulation.

The Commission Delegated Regulation (EU) No 2017/2361⁶ on the final system of contributions to the administrative expenditures of the SRB, forms the legal basis for the calculation of administrative contributions since 2018.

⁶ Commission Delegated Regulation (EU) No 2017/2361 of 14 September 2017 on the final system of contributions to the administrative expenditures of the Single Resolution Board, OJ L 337, 19.12.2017, p. 6.



The total amount of the annual administrative contributions collected for the 2020 financial year was established as EUR 67,382,101.21 and takes into account the result of the budget of the latest financial year for which the final accounts have been published (Y-2). It was calculated as the difference between the amount of EUR 117,800,000.00 of the initial voted budget for year 2020 and EUR 50,417,898.79 of the positive budget result of year 2018.

For the year 2020, 2,372 contribution notices were issued: 2,246 to Less Significant Institutions and 126 to Significant Institutions and cross-border groups. In addition, EUR 10,475.97 of miscellaneous income was collected, representing recovery of administrative expenses.

Part II — Fund

The *ex-ante* contributions collected for the 2020 cycle and the amounts of ex-ante collected from banks that terminated their IPCs amounted to EUR 8,410,468,778.83. All these revenues were inscribed in the budget as commitment appropriations. The revenues from invested funds are valued at EUR 208,406,973.60.

After covering the yearly negative bank interest of EUR 96,380,254.69 and bank charges of EUR 4,210.40, the assigned revenue at the end of 2020 reached EUR 37,710,854,067.36.

Expenditure

Part I — Administration

<u>Title I — Staff</u>

The implementation rate of the Title I budget was 92.48% (EUR 46,267,857.35) of the available appropriations (EUR 50,029,500.00). Of the amount committed, EUR 45,900,148.51 was paid, which corresponds to an implementation rate of 99.21 % of the total committed. EUR 367,438.84 was carried over to 2021 and EUR 3,761,912.65 was cancelled. The cancelled appropriations will be taken into account in the budget result for the year.

The main area of expenditure was related to the SRB staff in active employment: EUR 42,415,350.67 was spent on the payroll (basic salaries, family allowances, expatriation, installation and foreign residence allowances, insurances, pension rights, etc.). EUR 1,407,771.54 was spent on interim services and administrative assistance from community institutions and EUR 913,339.80 for early childhood centers and schooling.

Title II — Building, equipment and miscellaneous operating expenditure

The implementation rate of the Title II budget was 93.50% (EUR 12,481,236.63) of the available appropriations (EUR 13,349,610.00). Of the amount committed EUR 10,442,985.37 was paid, which corresponds to an implementation rate of 83.67% of the total committed. EUR 2,038,251.26 was carried over to 2021 and EUR 868,373.37 was



cancelled. The cancelled appropriations will be taken into account in the budget result for the year.

The main areas of expenditure were the rental cost of the premises (EUR 3,079,383.73), ICT administrative costs in chapter 21 and budget line 2410 (4,267,175.98) and security and maintenance of the building (EUR 1,776,421.41).

<u>Title III — Operating expenditure</u>

The implementation rate of the Title III budget was 42.05% (EUR 22,884,527.18) of the available appropriations (EUR 54,420,890.00). The final amount paid was EUR 14,139,161.57, which corresponds to an implementation rate of 61.78% of the total committed.

Due to the introduction of the differentiated appropriations, only the payments appropriations of the non-differentiated budget lines in Title III (EUR 136,847.71) have been carried over to 2021. The payments appropriations of the budget 2021 must cover not only the proportion of payments arising from 2021 but also the payments outstanding from 2020.

The overall budget implementation in Chapter 31 'SRB operations' is lower than planned due to a number of factors. On one hand, the COVID-19 pandemic caused a number of cancellations or postponement of planned activities, such as the organisation of large events that had to be cancelled due to the COVID-19 pandemic or some IT projects that had to be postponed to 2021 as difficulties were experienced in sourcing the required resources. On the other hand, there were a number of cost efficiency gains realised in the IT application development domain by utilising existing IT technical infrastructure and capabilities, requiring less purchases in this domain than originally planned in the budget.

As the nature of the activities under Chapter 32 'SRB Contingencies' is such that implementation is more difficult to forecast than the other expenditure items, the overall budget implementation under this Chapter ended as well lower than planned. The low budget implementation is due to low expenditure in professional consultancy and expert advice services as the SRB had to manage fewer potential resolution and litigation cases than anticipated.

The main areas of expenditure under this Title related to studies and consultancy (i.e. SRB contingencies) for implementing the SRB's work programme, legal services and litigation, ICT development and maintenance of operational IT solutions, in particular to support resolution planning and decision activities, and the outsourcing costs of investments.

Part II — Fund

The Fund expenditure was a total amount of EUR 96,384,465.09, consisting of payments for the negative bank interest charges and for the bank charges incurred in depositing the collected amounts with the SRB's NCB accounts and investment accounts.



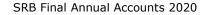
Budget outturn

The budget outturn for 2020 is EUR 45,387,679.98 (EUR 59,359,169.28 in 2019) and will be entered in the 2021 budget after approval by the Board in its Plenary Session in September 2021. The budget outturn will be deducted from the administrative contributions to be collected in year N+2.

Financial management

In 2020, the main achievements in financial management were:

- Demonstrated agility to cope with the extra-ordinary circumstances caused by the COVID 19 pandemic;
- Successful transition to paperless processing of all financial transactions;
- The budget execution rate, in terms of executed payments against the final budget, improved in 2020 with 10.8%, which is above the target of 10% (KPI 19 'Year-to-year improvement of the budget execution rate' (excluding Chapter 32 'SRB Contingencies');
- 97.4 % of payments were made on time (99 % in 2019), achieving the 2020 key performance indicator 'Timely payment of invoices target 97 %' (KPI 17);
- Successful implementation of the differentiated appropriations in Title III introduced in 2020, where necessary, for operational reasons and for multiannual activities;
- Annual Accounts 2019 exercise concluded with clean audit opinion received from the European Court of Auditors.





BUDGET IMPLEMENTATION

a. Budget outturn result 2020 (adapted DG Budget format)

| REVENUES | 2020 | 2019 |
|---|---------------------|---------------------|
| Administrative contributions from banks | 67,321,449.65 | 88,508,655.91 |
| Positive budgetary result of previous years | 50,417,898.57 | 30,371,897.59 |
| Single Resolution Fund contributions | 8,410,462,178.83 | 7,030,535,228.94 |
| Income from investments | 208,406,973.60 | 151,530,585.42 |
| Other income | 10,457.97 | 4,508.92 |
| TOTAL REVENUE (a) | 8,736,618,976.62 | 7,300,950,876.78 |
| EXPENDITURE | | |
| Title I: Staff | | |
| Payments | 45,900,148.51 | 40,765,427.32 |
| Appropriations carried over | 367,438.84 | 464,345.16 |
| Title II: Administrative expenses | | |
| Payments | 10,443,320.41 | 8,586,235.11 |
| Appropriations carried over | 2,038,251.26 | 3,377,745.85 |
| Title III: Operating expenses | | |
| Payments | 14,139,161.57 | 10,608,633.56 |
| Appropriations carried over | 147,323.68 | 176,953.01 |
| Title IV: Single Resolution Fund | | |
| Payments | 96,384,465.09 | 69,005,057.44 |
| Appropriations carried over | 37,710,854,067.36 | 29,188,369,380.02 |
| TOTAL EXPENDITURE (b) | 37,880,274,176.72 | 29,321,353,747.47 |
| OUTTURN FOR THE FINANCIAL YEAR (a-b) | (29,143,655,200.10) | (22,020,402,870.69) |
| Cancellation of unused payment appropriations carried over from previous year | 675,645.64 | 4,457,147.66 |
| Adjustment for carry-over from the previous year of appropriations available at 31.12 arising from assigned revenue | 29,188,369,380.02 | 22,075,308,623.10 |
| Exchange differences for the year (gain +/loss –) | (2,145.58) | (3,730.79) |
| BALANCE OF THE OUTTURN ACCOUNT FOR THE FINANCIAL YEAR | 45,387,679.98 | 59,359,169.28 |
| Balance year N – 1 | 109,777,067.85 | 80,789,796.16 |
| Positive balance from previous years reimbursed in year N to the contributors | (50,417,898.57) | (30,371,897.59) |
| Result used for determining amounts in general accounting | 104,746,849.26 | 109,777,067.85 |



b. Budget implementation 2020 - summary

| Revenue (* |) — | Part I | and | Part II | of | the | SRB | budget |
|------------|-----|--------|-----|---------|----|-----|-----|--------|
|------------|-----|--------|-----|---------|----|-----|-----|--------|

| 2020 Budget | Budget Item | Type of revenue | Initial Voted Budget | Amending Budget | Final Voted Budget | Entitlements established (invoiced and including refunds) | Revenue received (cashed) | Outstanding at the end of the year |
|-------------|-------------|--|----------------------|--------------------|--------------------|--|------------------------------|------------------------------------|
| | 1000 | Contribution from the credit institutions | 117,800,000.00 | - | 117,800,000.00 | 68,853,763.92 | 68,792,465.35 | 61,298.57 |
| Ŧ | 1000 | Contribution from the credit institutions (accelerated payments | - | - | - | -1,471,662.71 | -1,471,015.70 | -647.01 |
| Ба | 3000 | Revenue from bank Interest | - | - | - | 0.00 | 0.00 | 0.00 |
| _ | 3001 | Miscellaneous revenue | - | - | - | 0.00 | 0.00 | 0.00 |
| | 3002 | Miscellaneous recoveries | - | - | - | 10,475.97 | 10,475.97 | 0.00 |
| | 4000 | Ex-ante contributions | 7,985,903,391.00 | - | 7,985,903,391.00 | 8,410,477,408.58 | 8,410,468,778.83 | 8,629.75 |
| | 4000 | Ex-ante contributions (return) | - | - | - | -6,600.00 | -6,600.00 | 0.00 |
| ar | 4006 | Return on investments-cashed coupon | 29,520,289.00 | - | 29,520,289.00 | 205,936,221.27 | 205,936,221.27 | 0.00 |
| ш | 4006 | Return on investments-realised gains | - | - | - | 2,470,752.33 | 2,470,752.33 | 0.00 |
| | | TOTAL SRB REVENUE 2020 | 8,133,223,680.00 | - | 8,133,223,680.00 | 8,686,270,359.36 | 8,686,201,078.05 | 69,281.31 |

(*) It should be noted that the budgetary reserve from the remaining positive budgetary result of 2019 (EUR 59,359,169.28) was inscribed in the technical budget.

Expenditure — GLOBAL OVERVIEW BY TITLE Part I of the SRB budget

| BL | Budget Line Description | Voted Budget | Amending Budget | Transfers | Commitments Appropriations Transaction Amount (1) | Executed Committed Amount (2) | % Com (2)/(1) | Payments Appropriations Transaction Amount (3) | Executed Payments Amount (4) | % Paid (4)/(3) | (C8) | Cancelled Amount Commitment Appropriations (1)-(2) | Cancelled Amount Payment Appropriations (3)-(4) |
|-----------|--|----------------|--------------------|---------------|--|-------------------------------------|------------------|---|------------------------------------|-------------------|--------------|--|---|
| Title I | STAFF | 50,460,000.00 | 0.00 | -430,500.00 | 50,029,500.00 | 46,267,587.35 | 92.48% | 50,029,500.00 | 45,900,148.51 | 91.75% | 367,438.84 | 3,761,912.65 | 3,761,912.65 |
| Title II | BUILDING EQUIPMENT AND MISCELLANEOUS OPERATING EXPENDITURE | 11,650,000.00 | 0.00 | 1,699,610.00 | 13,349,610.00 | 12,481,236.63 | 93.50% | 13,349,610.00 | 10,442,985.37 | 78.23% | 2,038,251.26 | 868,373.37 | 868,373.37 |
| Title III | OPERATING EXPENDITURE | 55,690,000.00 | 0.00 | -1,269,110.00 | 54,420,890.00 | 22,884,527.18 | 42.05% | 54,420,890.00 | 14,139,161.57 | 25.98% | 136,847.71 | 31,536,362.82 | 40,144,880.72 |
| | TOTAL PART I (*) | 117,800,000.00 | 0.00 | 0.00 | 117,800,000.00 | 81,633,351.16 | 69.30% | 117,800,000.00 | 70,482,295.45 | 59.83% | 2,542,537.81 | 36,166,648.84 | 44,775,166.74 |

(*) It should be noted that the total carried over amount to 2021 (EUR 2,542,537.81) concerns only the payments appropriations of the non-differentiated appropriations.



Part II of the SRB budget (Title IV)

| BL | Budget Lines | Voted Budget | Amending Budget | Transfers | Commitments Appropriations Transaction Amount (1) | Executed Commitments Amount (2) | % Committed (2)/(1) | Payments Appropriations Transaction Amount (3) | Executed Payments Amount (4) | Paid % (4)/(3) | Carried over commitment appropriations (1)-(2) | Carried over payments appropriations (3)-(4) |
|-------|---|------------------|--------------------|------------|--|---------------------------------------|---------------------------|---|------------------------------------|-------------------|---|---|
| B4000 | Usage of the Fund within resolution schemes | - | - | - | - | - | 0.00% | 1.00 | - | 0.00% | - | 1.00 |
| | Investments | 7,898,940,179.00 | - | -11,400.00 | 37,438,845,729.96 | - | 0.00% | 37,438,845,729.96 | - | 0.00% | 37,438,845,729.96 | 37,438,845,729.96 |
| B4011 | Investment returns | 106,444,957.00 | - | 0.00 | 368,385,399.99 | 148,206,280.74 | 40.23% | 368,385,399.99 | 96,380,254.69 | 26.16% | 220,179,119.25 | 272,005,145.30 |
| B4031 | Bank fees and charges | 6,300.00 | - | 4,800.00 | 7,401.50 | 5,387.60 | 72.79% | 7,401.50 | 4,210.40 | 56.89% | 2,013.90 | 3,191.10 |
| B4032 | Commitment fees on bridge financing arrangements | 10,032,244.00 | - | - | - | - | 0.00% | - | - | 0.00% | - | - |
| B4901 | Refunds | 0.00 | - | 6,600.00 | - | - | 0.00% | - | - | 0.00% | - | - |
| | TOTAL SRB BUDGET PART II | 8,015,423,680.00 | - | - | 37,807,238,531.45 | 148,211,668.34 | 0.39% | 37,807,238,532.45 | 96,384,465.09 | 0.25% | 37,659,026,863.11 | 37,710,854,067.36 |

Amending budget adopted by the Plenary Session of the Board

| SRB Decision | Date of adoption | Description | Impact on commitment appropriations | Impact on payment appropriations |
|----------------|------------------|---|---|----------------------------------|
| SRB/PS/2020/19 | 02/10/2020 | In accordance with Article 16 of the SRB Financial Regulation, a positive budget result is to be entered in the SRB budget for the following year as revenue. In practice, this means that the budget always has to be amended when the budget of the previous year has not been spent in full. The 2019 budget surplus, amounting to EUR 59,359,169.28, has been inscribed in the budget reserve and it will be used to reduce the administrative contributions to be collected in 2021. | | EUR 59,359,169.28 |



c. Budget implementation 2020 — detailed — PART I All titles — all credit types

Appendix 1 - budget execution / fund source C1 - current year appropriations - 2020

TITLE I: STAFF EXPENDITURE

| BL | Budget line description | Commitment appropriations transaction amount (1) | Executed committed amount (2) | Com % (2)/(1) | Payment appropriations transaction amount (3) | Executed payments amount (4) | % paid (4)/(3) | Carried over RAL (C8) (2)-(4) | Cancelled (1)-(2) |
|--------|--|---|-------------------------------|------------------|--|------------------------------------|-------------------|--|----------------------|
| A-1100 | Basic salaries | 28,890,500.00 | 28,069,126.40 | 97.16% | 28,890,500.00 | 28,069,126.40 | 97.16% | 0.00 | 821,373.60 |
| A-1101 | Family allowances | 2,470,000.00 | 2,281,636.72 | 92.37% | 2,470,000.00 | 2,281,636.72 | 92.37% | 0.00 | 188,363.28 |
| A-1102 | Expatriation and foreign residence allowances | 3,700,000.00 | 3,627,012.53 | 98.03% | 3,700,000.00 | 3,627,012.53 | 98.03% | 0.00 | 72,987.47 |
| A-1111 | Seconded national experts | 1,640,000.00 | 1,090,822.71 | 66.51% | 1,640,000.00 | 1,090,822.71 | 66.51% | 0.00 | 549,177.29 |
| A-1112 | Trainees | 147,000.00 | 117,194.88 | 79.72% | 147,000.00 | 117,194.88 | 79.72% | 0.00 | 29,805.12 |
| A-1130 | Insurance against sickness | 1,650,000.00 | 959,836.69 | 58.17% | 1,650,000.00 | 959,836.69 | 58.17% | 0.00 | 690,163.31 |
| A-1131 | Insurance against accidents and occupational disease | 208,000.00 | 107,708.20 | 51.78% | 208,000.00 | 107,708.20 | 51.78% | 0.00 | 100,291.80 |
| A-1132 | Unemployment insurance | 340,000.00 | 334,666.08 | 98.43% | 340,000.00 | 334,666.08 | 98.43% | 0.00 | 5,333.92 |
| A-1133 | Constitution or maintenance of pension rights | 5,430,000.00 | 5,250,971.24 | 96.70% | 5,430,000.00 | 5,250,971.24 | 96.70% | 0.00 | 179,028.76 |
| A-1140 | Childbirth grants and death allowances | 37,000.00 | 36,565.42 | 98.83% | 37,000.00 | 36,565.42 | 98.83% | 0.00 | 434.58 |
| A-1141 | Travel expenses for annual leave | 470,000.00 | 444,378.73 | 94.55% | 470,000.00 | 444,378.73 | 94.55% | 0.00 | 25,621.27 |
| A-1142 | Shift work and standby duty | 40,000.00 | 39,132.56 | 97.83% | 40,000.00 | 39,132.56 | 97.83% | 0.00 | 867.44 |
| A-1149 | Other allowances and grants | 60,000.00 | 56,298.51 | 93.83% | 60,000.00 | 56,298.51 | 93.83% | 0.00 | 3,701.49 |
| A-1150 | Overtime | 0.00 | | | 0.00 | | | | 0.00 |
| A-1200 | Recruitment expenses | 154,000.00 | 102,460.98 | 66.53% | 154,000.00 | 92,720.98 | 60.21% | 9,740.00 | 51,539.02 |
| A-1201 | Installation resettlement daily subsistence allowances | 1,260,000.00 | 787,758.61 | 62.52% | 1,260,000.00 | 787,758.61 | 62.52% | 0.00 | 472,241.39 |
| A-1300 | Missions duty travel expenses and ancillary expenditure | 20,000.00 | 1,160.88 | 5.80% | 20,000.00 | 1,160.88 | 5.80% | 0.00 | 18,839.12 |
| A-1400 | Restaurants and canteens | 10,000.00 | 10,000.00 | 100.00% | 10,000.00 | 9,000.00 | 90.00% | 1,000.00 | 0.00 |
| A-1410 | Medical service | 95,000.00 | 95,000.00 | 100.00% | 95,000.00 | 48,128.00 | 50.66% | 46,872.00 | 0.00 |
| A-1420 | Social contacts between staff | 45,000.00 | 8,875.20 | 19.72% | 45,000.00 | 8,635.20 | 19.19% | 240.00 | 36,124.80 |
| A-1421 | Special allowances for disability | 0.00 | 0.00 | 0.00% | 0.00 | 0.00 | 0.00% | 0.00 | 0.00 |
| A-1422 | Early childhood centres and schooling | 1,001,000.00 | 988,512.30 | 98.75% | 1,001,000.00 | 913,339.80 | 91.24% | 75,172.50 | 12,487.70 |
| A-1500 | Further training and language courses | 483,000.00 | 233,808.71 | 48.41% | 483,000.00 | 216,282.83 | 44.78% | 17,525.88 | 249,191.29 |



| BL | Budget line description | Commitment appropriations transaction amount (1) | Executed committed amount (2) | Com % (2)/(1) | Payment appropriations transaction amount (3) | Executed payments amount (4) | % paid (4)/(3) | Carried over RAL (C8) (2)-(4) | Cancelled (1)-(2) |
|--------|--|---|-------------------------------|------------------|--|------------------------------------|-------------------|-------------------------------------|----------------------|
| A-1600 | Administrative assistance from Commission | 628,000.00 | 592,308.00 | 94.32% | 628,000.00 | 493,013.60 | 78.51% | 99,294.40 | 35,692.00 |
| A-1601 | Interim services | 1,250,000.00 | 1,031,352.00 | 82.51% | 1,250,000.00 | 914,757.94 | 73.18% | 116,594.06 | 218,648.00 |
| A-1700 | Representation expenses | 1,000.00 | 1,000.00 | 100.00% | 1,000.00 | 0.00 | 0.00% | 1,000.00 | 0.00 |
| | TOTAL TITLE I | 50,029,500.00 | 46,267,587.35 | 92.48% | 50,029,500.00 | 45,900,148.51 | 91.75% | 367,438.84 | 3,761,912.65 |

TITLE II: ADMINISTRATIVE EXPENDITURE

| BL | Budget line description | Commitment appropriations transaction amount (1) | Executed committed amount (2) | Com % (2)/(1) | Payment appropriations transaction amount (3) | Executed payments amount (4) | % paid (4)/(3) | Carried over RAL (C8) (2)-(4) | Cancelled (1)-(2) |
|--------|--|---|-------------------------------|------------------|--|------------------------------------|-------------------|-------------------------------------|----------------------|
| A-2000 | Rental costs | 3,142,997.55 | 3,079,383.73 | 97.98% | 3,142,997.55 | 3,079,383.73 | 97.98% | 0.00 | 63,613.82 |
| A-2010 | Insurance | 7,000.00 | 5,500.00 | 78.57% | 7,000.00 | 4,400.00 | 62.86% | 1,100.00 | 1,500.00 |
| A-2020 | Maintenance and cleaning | 650,000.00 | 650,000.00 | 100.00% | 650,000.00 | 590,200.00 | 90.80% | 59,800.00 | 0.00 |
| A-2030 | Water, gas, electricity, heating | 210,000.00 | 145,000.00 | 69.05% | 210,000.00 | 116,000.00 | 55.24% | 29,000.00 | 65,000.00 |
| A-2040 | Fitting out premises | 150,000.00 | 42,087.78 | 28.06% | 150,000.00 | 39,087.78 | 26.06% | 3,000.00 | 107,912.22 |
| A-2050 | Security and surveillance of the building | 1,100,000.00 | 1,043,052.80 | 94.82% | 1,100,000.00 | 1,026,733.63 | 93.34% | 16,319.17 | 56,947.20 |
| A-2100 | ICT equipment | 2,180,000.00 | 2,115,405.49 | 97.04% | 2,180,000.00 | 2,037,157.70 | 93.45% | 78,247.79 | 64,594.51 |
| A-2101 | ICT maintenance | 575,000.00 | 568,976.07 | 98.95% | 575,000.00 | 518,982.91 | 90.26% | 49,993.16 | 6,023.93 |
| A-2103 | Analysis programming | 1,745,000.00 | 1,713,946.60 | 98.22% | 1,745,000.00 | 1,087,726.38 | 62.33% | 626,220.22 | 31,053.40 |
| A-2104 | Telecommunications equipment | 250,000.00 | 241,697.08 | 96.68% | 250,000.00 | 205,565.54 | 82.23% | 36,131.54 | 8,302.92 |
| A-2200 | Technical equipment | 40,000.00 | 14,949.44 | 37.37% | 40,000.00 | 2,057.91 | 5.14% | 12,891.53 | 25,050.56 |
| A-2210 | Furniture | 100,000.00 | 48,140.35 | 48.14% | 100,000.00 | 15,000.00 | 15.00% | 33,140.35 | 51,859.65 |
| A-2250 | Documentation and library expenditure | 1,084,000.00 | 925,909.17 | 85.42% | 1,084,000.00 | 552,988.42 | 51.01% | 372,920.75 | 158,090.83 |
| A-2300 | Stationery and office supplies | 80,000.00 | 44,000.00 | 55.00% | 80,000.00 | 35,200.00 | 44.00% | 8,800.00 | 36,000.00 |
| A-2320 | Bank and other financial charges | 665,500.00 | 650,333.33 | 97.72% | 665,500.00 | 400,815.91 | 60.23% | 249,517.42 | 15,166.67 |
| A-2330 | Legal expenses | 25,000.00 | 0.00 | 0.00% | 25,000.00 | 0.00 | 0.00% | 0.00 | 25,000.00 |
| A-2350 | Miscellaneous insurance | 1,000.00 | 12.97 | 1.30% | 1,000.00 | 12.97 | 1.30% | 0.00 | 987.03 |
| A-2351 | Administrative translations | 200,000.00 | 189,535.00 | 94.77% | 200,000.00 | 189,535.00 | 94.77% | 0.00 | 10,465.00 |
| A-2352 | Transportation and removal expenses | 73,000.00 | 27,431.39 | 37.58% | 73,000.00 | 27,431.39 | 37.58% | 0.00 | 45,568.61 |
| A-2353 | Business consultancy | 356,112.45 | 301,376.84 | 84.63% | 356,112.45 | 59,523.84 | 16.71% | 241,853.00 | 54,735.61 |
| A-2354 | General meetings expenditure | 5,000.00 | 2,823.16 | 56.46% | 5,000.00 | 823.16 | 16.46% | 2,000.00 | 2,176.84 |



| BL | Budget line description | Commitment appropriations transaction amount (1) | Executed committed amount (2) | Com % (2)/(1) | Payment appropriations transaction amount (3) | Executed payments amount (4) | % paid (4)/(3) | Carried over RAL (C8) (2)-(4) | Cancelled (1)-(2) |
|--------|----------------------------------|---|-------------------------------------|------------------|--|------------------------------------|-------------------|-------------------------------------|----------------------|
| A-2355 | Publications | 5,000.00 | 5,000.00 | 100.00% | 5,000.00 | 3,191.01 | 63.82% | 1,808.99 | 0.00 |
| A-2356 | Other administrative expenditure | 10,000.00 | 3,217.64 | 32.18% | 10,000.00 | 1,424.64 | 14.25% | 1,793.00 | 6,782.36 |
| A-2400 | Postage and delivery charges | 35,000.00 | 35,000.00 | 100.00% | 35,000.00 | 32,000.00 | 91.43% | 3,000.00 | 0.00 |
| A-2410 | Telecommunications charges | 660,000.00 | 628,457.19 | 95.22% | 660,000.00 | 417,743.45 | 63.29% | 210,714.34 | 31,542.21 |
| | TOTAL TITLE II | 13,349,610.00 | 12,481,236.63 | 93.50% | 13,349,610.00 | 10,442,985.37 | 78.23% | 2,038,251.26 | 868,373.37 |

TITLE III: OPERATIONAL EXPENDITURE

* Non-differentiated appropriations = NDA

Differentiated appropriations=DA

The commitment appropriations of the DA could extend over more than one financial year and their payment appropriations are not carried over

| BL | Туре | Budget Line Description | Commitments Appropriations Transaction Amount (1) | Executed Committed Amount (2) | Com % (2)/(1) | Payments Appropriations Transaction Amount (3) | Executed Payments Amount (4) | % Paid (4)/(3) | Carried over RAL (C8) (2)-(4) | Cancelled Amount Commitment appropriations (1)-(2) | Cancelled Amount Payments appropriations (3)-(4) |
|--------|------|---|--|-------------------------------------|------------------|---|------------------------------------|-------------------|--|--|--|
| B-3100 | NDA | Governance | 125,000.00 | 34,552.38 | 27.64% | 125,000.00 | 26,052.38 | 20.84% | 8,500.00 | 90,447.62 | 90,447.62 |
| B-3101 | DA | Support activities to the Fund | 5,265,000.00 | 3,082,493.29 | 58.55% | 5,249,765.00 | 2,489,740.60 | 47.43% | - | 2,182,506.71 | 2,760,024.40 |
| B-3102 | DA | Resolution Readiness | 50,000.00 | - | 0.00% | 65,235.00 | 65,235.00 | 100.00% | - | 50,000.00 | 0.00 |
| B-3103 | DA | Resolution Framework | 300,000.00 | 209,800.00 | 69.93% | 300,000.00 | 70,860.00 | 23.62% | - | 90,200.00 | 229,140.00 |
| B-3111 | DA | Communication | 3,200,890.00 | 1,021,390.46 | 31.91% | 3,200,890.00 | 992,652.13 | 31.01% | - | 2,179,499.54 | 2,208,237.87 |
| B-3112 | NDA | Missions | 850,000.00 | 193,938.05 | 22.82% | 850,000.00 | 143,938.05 | 16.93% | 50,000.00 | 656,061.95 | 656,061.95 |
| B-3113 | DA | Software package and information systems | 4,174,200.00 | 2,731,507.10 | 65.44% | 4,174,200.00 | 2,841,781.53 | 68.08% | - | 1,442,692.90 | 1,332,418.47 |
| B-3114 | DA | Computing and telecommunications machinery equip. | 1,630,800.00 | 962,577.91 | 59.02% | 1,630,800.00 | 634,800.78 | 38.93% | - | 668,222.09 | 995,999.22 |
| B-3115 | DA | IT services: consulting software development | 4,725,000.00 | 4,612,093.62 | 97.61% | 4,725,000.00 | 4,608,069.43 | 97.53% | - | 112,906.38 | 116,930.57 |
| B-3200 | NDA | Appeal Panel | 1,000,000.00 | 213,333.63 | 21.33% | 1,000,000.00 | 135,985.92 | 13.60% | 77,347.71 | 786,666.37 | 786,666.37 |
| B-3201 | DA | Communications during crisis | 1,000,000.00 | - | 0.00% | 1,000,000.00 | - | 0.00% | 0.00 | 1,000,000.00 | 1,000,000.00 |
| B-3202 | DA | Contingency for the Fund | 3,000,000.00 | - | 0.00% | 3,000,000.00 | - | 0.00% | 0.00 | 3,000,000.00 | 3,000,000.00 |
| B-3203 | DA | Legal and Litigation | 14,000,000.00 | 5,321,840.74 | 38.01% | 14,000,000.00 | 1,644,015.75 | 11.74% | 0.00 | 8,678,159.26 | 12,355,984.25 |
| B-3204 | DA | Consultancy and advice | 15,000,000.00 | 4,500,000.00 | 30.00% | 15,000,000.00 | 486,030.00 | 3.24% | 0.00 | 10,500,000.00 | 14,513,970.00 |
| B-3205 | NDA | Crisis contingency | 100,000.00 | 1,000.00 | 1.00% | 100,000.00 | - | 0.00% | 1,000.00 | 99,000.00 | 99,000.00 |
| | | TOTAL TITLE III | 54,420,890.00 | 22,884,527.18 | 42.05% | 54,420,890.00 | 14,139,161.57 | 25.98% | 136,847.71 | 31,536,362.82 | 40,144,880.72 |

SRB Final Annual Accounts 2020



TOTAL SRB BUDGET IMPLEMENTATION PART I 2020

| | Commitments Appropriations Transaction Amount (1) | Executed Committed Amount (2) | Com % (2)/(1) | Payments Appropriations Transaction Amount (3) | Executed Payments Amount (4) | % Paid (4)/(3) | Carried over RAL (C8) (2)-(4) | Cancelled Amount Commitment appropriations (1)-(2) | Cancelled Amount Payments appropriations (3)-(4)* |
|-------------------------------------|--|-------------------------------------|------------------|---|------------------------------------|-------------------|-------------------------------------|---|--|
| TOTAL SRB BUDGET PART I 2020 (*) | 117,800,000.00 | 81,633,351.16 | 69.30% | 117,800,000.00 | 70,482,295.45 | 59.83% | 2,542,537.81 | 36,166,648.84 | 44,775,166.74 |

(*) It should be noted that the total carried over amount to 2021 (EUR 2,542,537.81) concerns only the payments appropriations of the non-differentiated appropriations.



Appendix 2 – budget execution / fund source C8 – appropriations carried over in 2020

TITLE I: STAFF EXPENDITURE

| BL | Budget line description | Commitment appropriations | Commitments established | Com % | Payment appropriations | Payments executed | % paid | Cancelled |
|--------|---------------------------------------|------------------------------|----------------------------|---------|---------------------------|----------------------|--------|------------|
| A-1200 | Recruitment expenses | 44,417.53 | 18,322.99 | 41.25% | 44,417.53 | 11,168.72 | 25.14% | 33,248.81 |
| A-1300 | Missions duty travel expenses | 1,000.00 | 377.50 | 37.75% | 1,000.00 | 377.50 | 37.75% | 622.50 |
| A-1400 | Restaurants and canteens | 2,729.62 | 272.42 | 9.98% | 2,729.62 | 272.42 | 9.98% | 2,457.20 |
| A-1410 | Medical service | 35,479.00 | 35,479.00 | 100.00% | 35,479.00 | 23,915.00 | 67.41% | 11,564.00 |
| A-1420 | Social contacts between staff | 19,215.90 | 14,700.00 | 76.50% | 19,215.90 | 14,700.00 | 76.50% | 4,515.90 |
| A-1422 | Early childhood centres and schooling | 122,247.32 | 105,124.00 | 85.99% | 122,247.32 | 105,124.00 | 85.99% | 17,123.32 |
| A-1500 | Further training and language courses | 53,048.15 | 42,368.89 | 79.87% | 53,048.15 | 37,208.09 | 70.14% | 15,840.06 |
| A-1600 | Admin assistance from Commission | 100,337.64 | 87,223.05 | 86.93% | 100,337.64 | 87,223.05 | 86.93% | 13,114.59 |
| A-1601 | Interim services | 85,000.00 | 62,244.22 | 73.23% | 85,000.00 | 62,244.22 | 73.23% | 22,755.78 |
| A-1700 | Representation expenses | 840.00 | 60.80 | 7.24% | 840.00 | 60.80 | 7.24% | 779.20 |
| | TOTAL C8 TITLE I | 464,315.16 | 366,172.87 | 78.86% | 464,315.16 | 342,293.80 | 73.72% | 122,021.36 |

TITLE II: ADMINISTRATIVE EXPENDITURE

| BL | Budget line description | Commitment appropriations | Commitments established | Com % | Payment appropriations | Payments executed | % paid | Cancelled |
|--------|---------------------------------------|---------------------------|-------------------------|---------|------------------------|-------------------|---------|------------|
| A-2010 | Insurance | 5,613.80 | 2,776.55 | 49.46% | 5,613.80 | 2,776.55 | 49.46% | 2,837.25 |
| A-2020 | Maintenance and cleaning | 178,979.22 | 161,625.69 | 90.30% | 178,979.22 | 161,625.69 | 90.30% | 17,353.53 |
| A-2030 | Water, gas, electricity, heating | 30,943.44 | 30,943.44 | 100.00% | 30,943.44 | 30,943.44 | 100.00% | 0.00 |
| A-2040 | Fitting out premises | 196,665.77 | 161,653.65 | 82.20% | 196,665.77 | 161,653.65 | 82.20% | 35,012.12 |
| A-2050 | Security and surveillance building | 147,486.59 | 35,295.29 | 23.93% | 147,486.59 | 35,295.29 | 23.93% | 112,191.30 |
| A-2100 | ICT equipment — hardware/software | 660,344.09 | 660,300.89 | 99.99% | 660,344.09 | 593,566.29 | 89.89% | 66,777.80 |
| A-2101 | ICT maintenance | 75,324.59 | 53,667.53 | 71.25% | 75,324.59 | 53,667.53 | 71.25% | 21,657.06 |
| A-2103 | Analysis programming | 991,133.55 | 913,486.31 | 92.17% | 991,133.55 | 913,486.31 | 92.17% | 77,647.24 |
| A-2104 | Telecommunications equipment | 578,062.67 | 578,062.67 | 100.00% | 578,062.67 | 578,062.67 | 100.00% | 0.00 |
| A-2200 | Technical equipment and installations | 1,000.00 | 271.56 | 27.16% | 1,000.00 | 271.56 | 27.16% | 728.44 |
| A-2210 | Furniture | 12,016.46 | 12,016.46 | 100.00% | 12,016.46 | 12,016.46 | 100.00% | 0.00 |
| A-2250 | Documentation and library expenditure | 138,767.01 | 138,767.01 | 100.00% | 138,767.01 | 85,562.50 | 61.66% | 53,204.51 |
| A-2300 | Stationary and office supplies | 12,777.03 | 11,823.83 | 92.54% | 12,777.03 | 11,823.83 | 92.54% | 953.20 |
| A-2320 | Bank and other financial charges | 1,421.90 | 0.00 | 0.00% | 1,421.90 | 0.00 | 0.00% | 1,421.90 |
| A-2330 | Legal expenses | 8,298.00 | 8,298.00 | 100.00% | 8,298.00 | 760.50 | 9.16% | 7,537.50 |
| A-2352 | Transportation and removal expenses | 4,395.96 | 3,292.21 | 74.89% | 4,395.96 | 3,292.21 | 74.89% | 1,103.75 |
| A-2353 | Business consultancy | 62,476.40 | 62,476.40 | 100.00% | 62,476.40 | 62,476.40 | 100.00% | 0.00 |
| A-2354 | General meetings expenditure | 825.83 | 825.83 | 100.00% | 825.83 | 825.83 | 100.00% | 0.00 |
| A-2355 | Publications | 924.71 | 924.71 | 100.00% | 924.71 | 924.71 | 100.00% | 0.00 |



| BL | Budget line description | Commitment appropriations | Commitments established | Com % | Payment appropriations | Payments executed | % paid | Cancelled |
|--------|----------------------------------|---------------------------|-------------------------|---------|------------------------|-------------------|---------|------------|
| A-2356 | Other administrative expenditure | 137.00 | 137.00 | 100.00% | 137.00 | 137.00 | 100.00% | 0.00 |
| A-2400 | Postage and delivery charges | 10,846.88 | 7,096.88 | 65.43% | 10,846.88 | 7,096.88 | 65.43% | 3,750.00 |
| A-2410 | Telecommunications charges | 258,969.91 | 172,977.12 | 66.79% | 258,969.91 | 172,977.12 | 66.79% | 85,992.79 |
| | TOTAL C8 TITLE II | 3,377,410.81 | 3,016,719.03 | 89.32% | 3,377,410.81 | 2,889,242.42 | 85.55% | 488,168.39 |

TITLE III: OPERATIONAL EXPENDITURE

* Non-differentiated appropriations=NDA

Differentiated appropriations=DA

| BL | Туре | Budget Line Description | Commitments Appropriations | Committed Established | Com % | Payments Appropriations | Payments Executed | % Paid | Cancelled |
|--------|--------|--|-------------------------------|--------------------------|--------|----------------------------|----------------------|--------|------------|
| B-3100 | NDA | Governance | 14,821.51 | 11,971.62 | 80.77% | 14,821.51 | 11,971.62 | 80.77% | 2,849.89 |
| B-3101 | DA | Support activities to the Fund | 589,045.07 | 554,310.33 | 94.10% | 0.00 | 0.00 | 0.00% | 0.00 |
| B-3102 | DA | Resolution Readiness | 77,480.00 | 65,235.00 | 84.20% | 0.00 | 0.00 | 0.00% | 0.00 |
| B-3111 | DA | Communication | 552,853.51 | 334,793.45 | 60.56% | 0.00 | 0.00 | 0.00% | 0.00 |
| B-3112 | NDA | Missions | 50,000.00 | 24,385.17 | 48.77% | 50,000.00 | 24,385.17 | 48.77% | 25,614.83 |
| B-3113 | DA | Software package and information systems | 908,047.78 | 835,945.43 | 92.06% | 0.00 | 0.00 | 0.00% | 0.00 |
| B-3115 | DA | IT services: consulting software development and support | 2,570,176.16 | 2,538,710.43 | 98.78% | 0.00 | 0.00 | 0.00% | 0.00 |
| B-3200 | NDA | Appeal Panel | 80,000.00 | 44,500.00 | 55.63% | 80,000.00 | 44,500.00 | 55.63% | 35,500.00 |
| B-3203 | DA | Legal and Litigation | 7,178,866.11 | 6,252,976.00 | 87.10% | 0.00 | 0.00 | 0.00% | 0.00 |
| B-3204 | DA | Consultancy and advice | 4,247,000.00 | 486,030.00 | 11.44% | 0.00 | 0.00 | 0.00% | 0.00 |
| B-3205 | NDA | Crisis contingency | 2,500.00 | 1,008.83 | 40.35% | 2,500.00 | 1,008.83 | 40.35% | 1,491.17 |
| | | TOTAL C8 TITLE III | 16,270,790.14 | 11,149,866.26 | 68.53% | 147,321.51 | 81,865.62 | 55.57% | 65,455.89 |
| | | | | | - | | | | |
| TOTAL | C8 Fur | nds 2020 | 20,112,516.11 | 14,532,758.16 | 72.26% | 3,989,047.48 | 3,313,401.84 | 83.06% | 675,645.64 |

* For Title III commitments, related to differentiated appropriations and non-differentiated appropriations, an accumulated amount of $\leq 16,270,790.14$ was carried over from 2019 to 2020. The commitments appropriations of the differentiated budget lines are paid with payment credits from 2020, and the amounts paid are included in Appendix 1 — budget execution / fund source C1 — current year appropriations — 2020.



Appendix 3 — budget execution / fund sources C4 and C5 — internal assigned revenue — 2020

| BL | Fund source | Budget line description | Commitment appropriations | Committed established | Com % | Payment appropriations | Payments executed | % paid | Carried over commitment appropriations | Carried over payment appropriations |
|--------|----------------|--|---------------------------|-----------------------|---------|------------------------|-------------------|---------|--|---|
| A-2250 | C5 | Documentation and library expenditure | 335.04 | 335.04 | 100.00% | 335.04 | 335.04 | 100.00% | 0.00 | 0.00 |
| B-3112 | C4 | Missions | 10,475.97 | 0 | 0.00% | 10,475.97 | 0 | 0.00% | 10,475.97 | 10,475.97 |
| | Г | OTAL C4 & C5 Funds 2020 | 10,811.01 | 335.04 | 3.10% | 10,811.01 | 335.04 | 3.10% | 10,475.97 | 10,475.97 |



d. Budget implementation 2020 - detailed - PART II

SINGLE RESOLUTION FUND

Budget execution / fund source R0 – assigned revenue – 2020

Title IV: SINGLE RESOLUTION FUND

| BL | Budget available at 1/1/2020 | Final appropriations (1) | Committed before 2020 | Total committed (2) | % Committed appropriations (2)/(1) | Total paid (3) | % paid on appropria tions (3)/(1) | Carried over commitment appropriations (1)-(2) | Carried over payment appropriations (3)-(4) |
|------------------------------------|---------------------------------|--------------------------------|-----------------------|------------------------|--|----------------|--|---|--|
| B-4000 Use of the Fund | - | - | 1.00 | - | 0% | - | 0% | - | 1.00 |
| B-4010 Investments | 29,028,388,351.13 | 37,438,845,729.96 | - | - | - | - | - | 37,438,845,729.96 | 37,438,845,729.96 |
| B-4011 Investment returns | 145,186,752.92 | 368,385,399.99 | 14,791,673.47 | 148,206,280.74 | 40.23% | 96,380,254.69 | 26.16% | 220,179,119.25 | 272,005,145.30 |
| B-4031 Bank fees | 1,707.00 | 7,401.50 | 894.50 | 5,387.60 | 72.79% | 4,210.40 | 56.89% | 2,013.90 | 3,191.10 |
| B-4032 Fees bridge financing | - | - | - | - | - | - | - | - | - |
| TOTAL SRB BUDGET PART II | 29,173,576,811.05 | 37,807,238,531.45 | 14,792,568.97 | 148,211,668.34 | 0.39% | 96,384,465.09 | 0.25% | 37,659,026,863.11 | 37,710,854,067.36 |

INSCRIPTION TITLE IX – BUDGETARY RESULT OF YEAR N (SRB Financial Regulation, Article 16)

| BL | Commitments appropriations | Commitments established | Com % | Payment appropriations | Payments executed | % paid | Carried over commitment appropriations | Carried over payment appropriations |
|-----------------------------------|----------------------------|----------------------------|-------|------------------------|----------------------|--------|--|---|
| B-9000 Balancing from the reserve | 59,359,169.28 | - | - | 59,359,169.28 | - | - | 59,359,169.28 | 59,359,169.28 |



e. Budget transfers 2020

| TITL | E I: STAFF EXP | ENDITURE | | |
|---|---------------------------------------|-------------------------|---------------------------|------------------|
| Budget Line Description | Initial Budget | Transfers | After Transfer | Variance |
| A-1100 Basic salaries | 29,400,000.00 | -509,500.00 | 28,890,500.00 | -1.73% |
| A-1500 Further training and language | 683,000.00 | -200,000.00 | 483.000.00 | -29.28% |
| courses for staff | | , | , | |
| A-1601 Interim services | 1,050,000.00 | 200,000.00 | 1,250,000.00 | 19.05% |
| A-1140 Childbirth grants and death allowances | 2,000.00 | 35,000.00 | 37,000.00 | 1750.00% |
| A-1149 Other allowances and grants | 18,000.00 | 42,000.00 | 60,000.00 | 233.33% |
| A-1142 Shift work and standby duty | 38,000.00 | 2.000.00 | 40,000.00 | 5.26% |
| TOTAL | 31,191,000.00 | -430,500.00 | 30,760,500.00 | -1.38% |
| | DMINISTRATIV | • | | |
| Budget Line Description | Initial Budget | Transfers | After Transfer | Variance |
| A-2100 ICT equipment - Hardware and | Initial Budget | Transiers | Alter Hallster | Variance |
| software | 1,210,000.00 | 970,000.00 | 2,180,000.00 | 80.17% |
| A-2101 ICT maintenance | 375,000.00 | 200,000.00 | 575,000.00 | 53.33% |
| A-2000 Rental Costs | 3.200.000.00 | -57.002.45 | 3.142.997.55 | -1.78% |
| A-2353 Business consultancy | 200,000.00 | 156,112.45 | 356,112.45 | 78.06% |
| A-2320 Bank and other financial | | | | |
| charges | 235,000.00 | 430,500.00 | 665,500.00 | 183.19% |
| TOTAL | 5,220,000.00 | 1,699,610.00 | 6,919,610.00 | 32.56% |
| wTITLE III: | OPERATIONAL | EXPENDITUR | E | |
| Budget Line Description | Initial Budget | Transfers | After Transfer | Variance |
| B-3113 Software package and information systems | 4,638,000.00 | -463,800.00 | 4,174,200.00 | -10.00% |
| B-3114 Computing and telecommunications equipment | 1,812,000.00 | -181,200.00 | 1,630,800.00 | -10.00% |
| B-3115 IT services: consulting software development and support | 5,250,000.00 | -525,000.00 | 4,725,000.00 | -10.00% |
| B-3103 Resolution Framework | 50,000.00 | 250,000.00 | 300,000.00 | 500.00% |
| B-3112 Missions | 1,100,000.00 | -250,000.00 | 850,000.00 | -22.73% |
| B-3111 Communication | 3,300,000.00 | -99,110.00 | 3,200,890.00 | -3.00% |
| TOTAL | 16,150,000.00 | -1,269,110.00 | 14,880,890.00 | -7.86% |
| | OPERATIONAL or of <i>Payment</i> A | | Ξ | |
| | Initial Budget | Transfers | After Transfer | Variance |
| Budget Line Description | initial Duuget | | | |
| • | - | -15,235.00 | 5,249,765.00 | -0.29% |
| Budget Line Description B-3101 Support activities to the Fund B-3102 Resolution Readiness | 5,265,000.00 50,000.00 | -15,235.00 15,235.00 | 5,249,765.00 65,235.00 | -0.29% 30.47% |



f. Reconciliation of the accrual-based result with the budgetary outturn result

The economic result of the year is calculated on the basis of accrual accounting principles. However, the budget result is based on modified cash accounting rules, in accordance with the SRB Financial Regulation. As the economic result and the budget result both cover the same underlying operational transactions, it is a useful safeguard to ensure that they are reconcilable.

| | Economic result (profit or loss) of the year | +/- | 8,326,063,675.62 | | | | | | |
|----|---|-------|---------------------|--|--|--|--|--|--|
| Ad | Adjustment for accrual items (items not in the budgetary result but included in the economic result) | | | | | | | | |
| Α | Adjustments for Accrual Cut-off (reversal 31.12.N-1) | - | (19,136,512.81) | | | | | | |
| В | Adjustments for Accrual Cut-off (cut- off 31.12.N) | + | 31,721,719.96 | | | | | | |
| с | Amount from liaison account with Commission booked in the Economic Outturn Account | - | - | | | | | | |
| D | Unpaid invoices at year end but booked in charges (class 6) | + | 233,037.74 | | | | | | |
| Ε | Depreciation of intangible and tangible assets (1) | + | 2,203,184.99 | | | | | | |
| F | Provisions (1) | +/- | (34,800.00) | | | | | | |
| G | Value reductions (1) | + | - | | | | | | |
| Η | Recovery Orders issued in 2020 in class 7 and not yet cashed | - | (69,928.32) | | | | | | |
| la | Pre-financing given in previous year and cleared in the year | + | 35,000.00 | | | | | | |
| lb | Pre-financing received in previous year and cleared in the year | +/- | 5,123,826.13 | | | | | | |
| J | Payments made from carry-over of payment appropriations | + | 3,313,736.88 | | | | | | |
| K | Other | +/- | 195,160,862.35 | | | | | | |
| L | Exchange rate differences (2) (3) | | - | | | | | | |
| Ad | justment for budgetary items (items included in the budgetary result but not in | the e | conomic result) | | | | | | |
| М | Asset acquisitions (less unpaid amounts) | - | (3,992,835.49) | | | | | | |
| Ν | New pre-financing paid in the year 2020 and remaining open as at 31.12.2020 | - | - | | | | | | |
| 0 | New pre-financing received in the year 2020 and remaining open as at 31.12.2020 | + | 30,408,564.50 | | | | | | |
| Ρ | Budgetary recovery orders issued before 2020 and cashed in the year | + | - | | | | | | |
| Q | Budgetary recovery orders issued in 2020 on balance sheet accounts (not 7 or 6 accounts) and cashed | + | - | | | | | | |
| R | Capital payments on financial leasing (they are budgetary payments but not in the economic result) | - | (725,490.77) | | | | | | |
| S | Payment appropriations carried over to 2021 | - | (37,713,407,081.14) | | | | | | |
| T | Cancellation of unused carried over payment appropriations from previous year | + | 675,645.64 | | | | | | |
| U | Adjustment for carry-over from the previous year of appropriations arising from assigned revenue | + | 29,188,369,380.02 | | | | | | |
| v | Payments for pensions (they are budgetary payments but booked against provisions) | - | (505,589.00) | | | | | | |
| w | Payments for stocks of leave and supplementary hours (budgetary payments but booked against provisions) | - | - | | | | | | |
| X | Other: balance item | +/- | - | | | | | | |
| | Total | | 45,436,396.30 | | | | | | |
| | Budgetary result (+ for surplus) (2) | | 45,387,679.98 | | | | | | |
| | Delta not explained | | (48,716.32) | | | | | | |
| | | | | | | | | | |



SRB Establishment Plan

Statutory positions

| | Staff en | nployed | Authorised | | |
|------------------|------------|------------|------------|------------|--|
| | 31.12.2020 | 31.12.2019 | 31.12.2020 | 31.12.2019 | |
| Temporary AD | 303 | 283 | 325 | 315 | |
| Temporary AST/SC | 69 | 67 | 75 | 85 | |
| TOTAL | 372 | 350 | 400 | 400 | |

Non-statutory positions

| | Staff en | nployed | Authorised | | | |
|---------------------------|------------|------------|------------|------------|--|--|
| | 31.12.2020 | 31.12.2019 | 31.12.2020 | 31.12.2019 | | |
| Seconded national experts | 19 | 22 | 35 | 35 | | |

As concerns the statutory posts, the occupation rate at 31 December 2020 was 93% (2019: 87.50%) against the total target of 400 authorised posts.